2017 Official Election Results (By Voting Station)

Election Day: October 16th, 2017

#### Mayor

Voting Station	Taz BOUCHIER	Mike BUTLER	Ron COUSINEAU	Carla FROST	Don IVESON	Don KOZIAK	Bob (Robert) LIGERTWOOD	Henry MAK	Fahad MUGHAL	Gordon NIKOLIC	Steven Charles SHEWCHUK	Neil STEPHENS	Justin THOMAS	Total Votes Cast	Over Votes	Under Votes	Eligible Voters	Voter Turn Out
01-01 Westview Village Community Hall	7	21	9	13	567	54	8		11	4		3	11	- 754	0	8		
01-02 Our Lady Of Peace School	12	20	6	11	442	85	6	2	5	3	48	8	17	- 665	0	2		
01-03 Britannia School	18	26	7	18	608	92	3	10	10	13	45	5	33	- 888	0	14		
01-04 Winterburn School	3	26	5	19	788	50	4	5	34	3	31	4	50	- 1,022	0	3		
01-05 LaPerle School	12	16	8	13	687	53	12	3	24	9	36	7	19	- 899	0	7		
01-06 Beulah Alliance Church	9	10	6	11	507	65	1	5	18	4	40	10	9	- 695	0	7		
01-07 St. Thomas More School	13	27	10	24	723	79	14	5	23	6	69	10	23	- 1,026	2	7		
01-08 Crestwood School	3	4	4	10	619	49	3	5	15	2	77	9	9	- 809	0	6		
01-09 West Meadows Baptist Church	8	22	15	20	1,213	86	7	7	26	5	65	13	24	- 1,511	0	13		
01-10 Belmead School	17	13	7	13	534	54	4	9	25	5	35	5	19	- 740	0	9		
01-11 Aldergrove School	25	21	4	11	609	74	8	7	24	4	53	7	28	875	0	2		
01-12 Annunciation School	7	6	0	12	344	39	3	3	7	6	24	2	12	- 465	1	2		
01-13 Meadowlark School	13	20	3	13	594	73	9	2	6	2	46	10	19	- 810	0	6		
01-14 Ecole Notre-Dame	3	22	2	4	335	63	5	5	9	7	33	2	12	- 502	0	8		
01-15 Parkview School	9	13	6	8	791	77	4	5	22	4	111	3	22	- 1,075	1	11		
Ward 1 City Wide Hospital Vote	0	1	0	0	24	2	1	0	0	0	1	2	1	- 32	0	1		
Ward 1 Post Secondary Advance Vote	1	0	0	0	17	0	0	0	2	0	0	0	0	- 20	0	0		
Ward 1 City Wide Special Ballots	1	2	0	1	55	3	3	0	3	0	3	2	1	- 74	0	7		
Ward 1 Senior Accommodation Facility Vote	7	3	1	5	168	12	1	0	2	3	2	1	3	- 208	0	5		





2017 Official Election Results (By Voting Station)

Election Day: October 16th, 2017

Mayor

Voting Station Ward 1 Ward Base Advance Vote	Taz BOUCHIER 21	Mike BUTLER 8	Ron COUSINEAU 20	Carla FROST 3	Don IVESON 1,384	Don KOZIAK 135	Bob (Robert) LIGERTWOOD	Henry MAK 👳	Fahad MUGHAL 41	Gordon NIKOLIC 4	Steven Charles SHEWCHUK 105	Neil STEPHENS 7	Justin THOMAS ភ្ល	Total Votes Cast 1,820	Over Votes 2	Under Votes 15	Voter Eligible Turn Voters Out
Ward Total	189	303	113	237	11,009	1,145	99	82	307	84	869	110	343	14,890	6	133	51,522 29.17%
L	1.27%	2.03%	0.76%	1.59%	73.94%	7.69%	0.66%	0.55%	2.06%	0.56%	5.84%	0.74%	2.3%				
02-01 Elizabeth Finch School	20	26	15	18	1,041	88	3	14	88	10	85	8	23	1,439	0	2	
02-02 Gateway Alliance Church	11	16	9	17	1,025	96	7	23	54	10	57	4	35	1,364	0	13	
02-03 Katherine Therrien School	10	15	2	13	573	74	5	5	55	8	46	2	23	831	0	10	
02-04 St. Timothy School	10	14	2	14	367	48	5	8	38	6	30	5	11	558	0	14	
02-05 Major-General Griesbach School	11	14	1	8	687	41	6	10	21	5	32	3	14	853	1	6	
02-06 St. Mark School	20	17	2	19	740	93	12	6	13	5	54	5	16	1,002	0	11	
02-07 Athlone School	10	11	1	12	416	58	5	5	18	1	41	7	17	602	0	7	
02-08 St. Angela School	11	15	6	6	379	89	6	2	15	6	35	8	16	594	1	7	
02-09 Kensington School	19	15	6	12	512	106	5	8	30	13	41	5	18	790	0	8	
02-10 Scott Robertson School	21	13	6	7	370	52	6	4	22	4	31	4	6	546	0	7	
02-11 Calder Community League	11	12	3	19	325	78	2	4	30	3	29	4	21	541	0	8	
02-12 Lauderdale School	8	12	2	13	307	58	2	5	28	0	25	7	5	472	0	4	
02-13 Prince Charles School	16		_	11	455	70	3	6	3	2	31	2	9	633	0	8	
02-14 Westwood Community League	25			17	331	53	7	1	17	4	23	4	15	513	2	8	
02-15 Inglewood School	26	18	13	39	830	97	8	5	19	2	37	7	18	1,119	0	5	



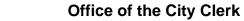
### Office of the City Clerk

2017 Official Election Results (By Voting Station)

Election Day: October 16th, 2017

#### Mayor

Voting Station	Taz BOUCHIER	Mike BUTLER	Ron COUSINEAU	Carla FROST	Don IVESON	Don KOZIAK	Bob (Robert) LIGERTWOOD	Henry MAK	Fahad MUGHAL	Gordon NIKOLIC	Steven Charles SHEWCHUK	Neil STEPHENS	Justin THOMAS	Total Votes Cast	Over Votes	Under Votes	Voter Eligible Turn Voters Out
Ward 2 City Wide Hospital Vote	1	1	0	0	21	5	0	0	0	0	1	0	0	- 29	0	3	
Ward 2 Post Secondary Advance Vote	1	0	0	1	23	2	0	1	1	0	1	0	1	31	0	0	
Ward 2 City Wide Special Ballots	1	0	0	0	29	3	0	1	0	0	0	0	0	- 34	0	1	
Ward 2 Senior Accommodation Facility Vote	16	6	8	15	467	56	9	6	2	3	13	12	4	- 617	2	10	
Ward 2 Ward Base Advance Vote	15	17	10	15	855	108	9	12	78	4	41	7	20	- 1,191	0	20	
Ward Total	263	256	93	256	9,753	1,275	100	126	532	86	653	94	272	13,759	6	152	53,404 26.06%
	1.91%	1.86%	0.68%	1.86%	70.88%	9.27%	0.73%	0.92%	3.87%	0.63%	4.75%	0.68%	1.98%				
03-01 St. Charles Catholic Church	9		8			85	5	17	42	17	78	7	19	1,127	0	19	
03-02 Baturyn School	20	27	5	21	700	99	7	6	42	13	60	6	26	1,032	1	21	
03-03 Lago Lindo School	7	17	4	18		90	5	6	22	11	51	5	25	913	0	12	
03-04 Bishop Greschuk School	4	21	3	14	724	66	6	9	21	6	62	2	12	950	0	22	
03-05 St. John Bosco School	16	27	12	29	1,030	108	3	18	56	11	78	12	47	1,447	1	25	
03-06 St. Lucy School	18	32	4	26	783	93	8	9	55	8	70	5	28	1,139	0	13	
03-07 Mary Butterworth School	9	17	5	11	467	78	7	9	58	7	27	4	21	720	0	6	
03-08 Bishop Savaryn School	14	13	3	22	765	114	9	14	51	5	48	9	20	1,087	0	10	
03-09 North Edmonton Christian Fellowship	7	5	5	6	323	43	2	1	13	5	24	2	20	456	0	4	
03-10 Florence Hallock School	8	12	6	8	465	76	2	6	32	1	23	6	13	- 658	0	8	
03-11 John Barnett School	6	12	4	9	381	38	3	8	25	5	34	2	16	543	0	9	



3rd Floor, City Hall 1 Sir Winston Churchill Square NW Edmonton, Alberta T5J 2R7 Ph: (780) 496-8008 Fax: (780) 498-7058

Page 3 of 97



2017 Official Election Results (By Voting Station)

Election Day: October 16th, 2017

#### Mayor

Voting Station	Taz BOUCHIER	Mike BUTLER	Ron COUSINEAU	Carla FROST	Don IVESON	Don KOZIAK	Bob (Robert) LIGERTWOOD	Henry MAK	Fahad MUGHAL	Gordon NIKOLIC	Steven Charles SHEWCHUK	Neil STEPHENS	Justin THOMAS	Total Votes Cast	Over Votes	Under Votes	Voter Eligible Turn Voters Out
03-12 Evansdale School	22	7	4	13		76	2	6	51	9	38	2	30	812	1	4	
03-13 J.A. Fife School	10	18	5	14	653	98	3	7	35	7	51	8	19	928	0	14	
03-14 St. Charles Catholic Church	12	23	0	13	572	60	6	4	32	7	39	9	21	798	0	17	
Ward 3 City Wide Hospital Vote	0	1	0	0	16	2	0	1	1	0	0	0	0	- 21	0	0	
Ward 3 Post Secondary Advance Vote	1	0	0	0	28	0	1	0	0	0	1	0	0	31	0	0	
Ward 3 City Wide Special Ballots	0	0	0	1	7	6	0	0	0	1	1	1	0	17	0	1	
Ward 3 Senior Accommodation Facility Vote	0	1	0	1	19	4	0	0	0	0	0	0	0	- 25	1	0	
Ward 3 Ward Base Advance Vote	19	23	10	41	1,328	228	12	21	123	18	109	11	48	1,991	0	65	
Ward Total	182	270	78	260	10,278	1,364	81	142	659	131	794	91	365	14,695	4	250	49,445 30.23%
	1.24%	1.84%	0.53%	1.77%	69.94%	9.28%	0.55%	0.97%	4.48%	0.89%	5.4%	0.62%	2.48%				
04-01 Kingsway Legion Branch 175	7	21	10	21	632	39	2	5	37	14	31	5	31	855	0	17	
04-02 Evergreen Community Centre	12	9	9	9	388	64	3	2	4	8	29	8	17	562	0	4	
04-03 Edmonton Christian Northeast School	18	32	7	25	999	89	7	6	48	6	62	11	39	1,349	0	26	
04-04 Dr. Donald Massey School	8	20	17	25	729	54	5	11	34	5	46	6	19	979	0	30	
04-05 McLeod Community League	5	7	7	9	401	55	4	5	28	2	42	4	12	- 581	0	5	
04-06 North Edmonton Alliance Church	11	23	7	20	692	51	3	4	27	8	50	6	31	933	0	19	
04-07 York School	10	14	7	20	474	61	7	1	26	8	39	2	15	- 684	0	23	
04-08 St. Bonaventure School	15	15	6	10	531	19	3	2	26	6	20	3	21	677	0	13	



2017 Official Election Results (By Voting Station)

Election Day: October 16th, 2017

#### Mayor

Voting Station	Taz BOUCHIER	Mike BUTLER	Ron COUSINEAU	Carla FROST	Don IVESON	Don KOZIAK	Bob (Robert) LIGERTWOOD	Henry MAK	Fahad MUGHAL	Gordon NIKOLIC	Steven Charles SHEWCHUK	Neil STEPHENS	Justin THOMAS	Total Votes Cast	Over Votes	Under Votes	Voter Eligible Turn Voters Out
04-09 Kirkness School	9	10	11	9	351	34	4	4	33	4	37	5	17	- 528	0	17	
04-10 Fraser School	7	18	6	16	524	54	3	2	13	4	35	5	19	706	0	8	
04-11 Bannerman School	10	15	2	22	368	60	2	3	16	3	29	8	14	- 552	0	21	
04-12 Belvedere Community League	16	22	8	19	487	77	6	5	22	11	39	4	18	- 734	1	28	
04-13 Homesteader School	11	15	6	18	514	52	8	2	21	4	34	8	20	713	1	12	
04-14 Belmont School	14	20	3	22	598	73	9	3	21	7	42	11	28	- 851	0	9	
04-15 Anne Fitzgerald School	8	10	4	12	485	53	7	3	13	2	54	3	22	- 676	1	7	
04-16 Overlanders School	5	12	6	21	481	48	4	2	14	8	44	4	32	- 681	0	9	
Ward 4 City Wide Hospital Vote	1	1	1	3	32	3	2	0	1	0	0	1	3	- 48	0	0	
Ward 4 Post Secondary Advance Vote	0	0	0	0	15	1	0	0	0	0	0	0	0	- 16	0	0	
Ward 4 City Wide Special Ballots	1	0	0	1	25	3	2	0	1	1	0	0	2	- 36	0	1	
Ward 4 Senior Accommodation Facility Vote	2	1	1	0	75	1	0	0	0	1	2	1	2	- 86	0	6	
Ward 4 Ward Base Advance Vote	37	38	13	58	1,500	142	12	9	115	17	89	15	56	2,101	0	107	
Ward Total	207	303	131	340	10,301	1,033	93	69	500	119	724	110	418	- 14,348	3	362	54,540 26.98%
	1.44%	2.11%	0.91%	2.37%	71.79%	7.2%	0.65%	0.48%	3.48%	0.83%	5.05%	0.77%	2.91%				
05-01 Thorncliffe School	10	1	4	13	308	31	3	2	13	2	22	3	9	421	0	3	



3rd Floor, City Hall 1 Sir Winston Churchill Square NW Edmonton, Alberta T5J 2R7 Ph: (780) 496-8008 Fax: (780) 498-7058

05-02 Elmwood School

05-03 Lynnwood School



2017 Official Election Results (By Voting Station)


Election Day: October 16th, 2017

#### Mayor

Voting Station	Taz BOUCHIER	Mike BUTLER	Ron COUSINEAU	Carla FROST	Don IVESON	Don KOZIAK	Bob (Robert) LIGERTWOOD	Henry MAK	Fahad MUGHAL	Gordon NIKOLIC	Steven Charles SHEWCHUK	Neil STEPHENS	Justin THOMAS	Total Votes Cast	Over Votes	Under Votes	Eligible Voters	Voter Turn Out
05-04 Laurier Heights School	7	12	1	8	685	67	7	5	29	3	71	5	13	913	1	19		
05-05 West Edmonton Christian Assembly	7	28	13	20	1,187	70	3	7	39	9	47	10	40	1,480	0	12		
05-06 Lymburn School	12	23	8	11	810	69	11	7	31	4	38	13	36	1,073	0	10		
05-07 Blessed Oscar Romero School	5	19	6	21	527	36	8	0	22	5	37	12	21	719	1	8		
05-08 Westridge-Wolf Willow Community League	12	20	5	14	1,119	123	2	13	35	7	105	15	38	1,508	1	39		
05-09 Patricia Heights School	6	10	1	15	706	59	7	4	130	7	80	9	11	1,045	2	11		
05-10 Ormsby School	21	21	0	16	757	63	11	8	22	8	51	3	27	1,008	0	16		
05-11 Sister Annata Brockman School	5	7	6	18	560	35	2	6	25	7	25	3	23	722	0	8		
05-12 Bessie Nichols School	7	36	14	26	1,180	59	2	8	34	10	73	4	54	1,507	0	32		
05-13 Michael A. Kostek School	16	31	5	28	1,237	80	8	15	47	11	105	8	51	1,642	0	30		
05-14 S. Bruce Smith School	13	15	17	14	1,101	107	1	10	32	5	74	2	22	1,413	0	21		
Ward 5 City Wide Hospital Vote	0	2	0	1	15	2	1	0	2	0	0	0	0	23	0	0		
Ward 5 Post Secondary Advance Vote	0	0	0	0	29	0	0	3	0	0	1	0	2	35	0	0		
Ward 5 City Wide Special Ballots	0	0	0	0	36	5	0	3	0	0	5	0	2	51	0	12		
Ward 5 Senior Accommodation Facility Vote	1	4	2	2	227	20	3	0	2	1	9	3	3	277	0	15		
Ward 5 Ward Base Advance Vote	10	40	11	41	1,508	153	6	45	64	17	126	22	48	2,091	2	76		
Ward Total	146	286	103	268	13,012	1,069	79	143	557	99	934	118	421	17,235	7	324	49,544	35.46%
	0.85%	1.66%	0.6%	1.55%	75.5%	6.2%	0.46%	0.83%	3.23%	0.57%	5.42%	0.68%	2.44%	L	I		I	

EDMONTON

elections **2017** 



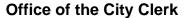
#### Office of the City Clerk

2017 Official Election Results (By Voting Station)

Election Day: October 16th, 2017

#### Mayor

Voting Station	Taz BOUCHIER	Mike BUTLER	Ron COUSINEAU	Carla FROST	Don IVESON	Don KOZIAK	Bob (Robert) LIGERTWOOD	Henry MAK	Fahad MUGHAL	Gordon NIKOLIC	Steven Charles SHEWCHUK	Neil STEPHENS	Justin THOMAS	Total Votes Cast	Over Votes	Under Votes	Voter Eligible Turn Voters Out
06-01 Grovenor School	19	25	4	21	844	75	8		23	3	80	4	22	1,140	1	10	
06-02 North Glenora Community League	11	12	1	12	593	42	4	6	10	1	34	3	13	742	0	5	
06-03 Westglen School	28	14	3	10	882	60	4	4	16	4	39	4	17	1,085	0	17	
06-04 St. Catherine School	19	11	6	19	496	61	11	7	23	4	34	3	5	699	0	7	
06-05 St. John's Cultural Centre	11	9	5	9	235	22	3	8	8	3	12	4	6	335	0	5	
06-06 Boys & Girls Clubs Of Canada	27	14	4	13	273	28	6	16	13	2	16	7	13	432	0	13	
06-07 St. Vincent School	24	13	3	26	845	95	10	11	35	1	78	4	20	1,165	1	25	
06-08 Robertson-Wesley United Church	17	13	4	12	528	27	3	2	12	0	30	1	4	653	0	9	
06-09 Kiwanis Place	12	5	0	12	530	32	5	4	8	2	18	4	12	644	0	7	
06-10 Hellenic-Canadian Community Culture Centre	6	12	1	6	428	34	4	1	8	6	25	2	9	542	1	2	
06-11 First Baptist Church	5	15	2	5	559	15	3	6	11	3	28	4	7	663	0	8	
06-12 St. Teresa of Calcutta School	14	6	0	10	438	29	2	6	21	10	14	5	8	563	0	7	
06-13 Oliver School	32	29	3	24	1,000	96	9	6	30	9	66	3	24	1,331	2	22	
06-14 Grace Lutheran Church	10	8	4	8	568	30	7	2	16	4	33	6	13	709	1	5	
06-15 First Church Of Christ Scientist	10	9	2	11	485	14	0	3	8	5	11	4	7	569	1	7	
06-16 Riverdale School	29	9	4	10	545	36	4	2	27	0	29	2	3	700	0	12	
06-17 Grandin School	11	8	5	6	617	51	9	4	6	1	18	7	12	755	0	7	
06-18 Rossdale Community League	15	11	0	20	511	27	0	4	12	3	21	1	10	635	0	9	
Ward 6 City Wide Hospital Vote	6	4	4	4	65	4	1	0	1	0	3	3	4	99	1	3	





2017 Official Election Results (By Voting Station)

Election Day: October 16th, 2017

#### Mayor

Voting Station	Taz BOUCHIER	Mike BUTLER	Ron COUSINEAU	Carla FROST	Don IVESON	Don KOZIAK	Bob (Robert) LIGERTWOOD	Henry MAK	Fahad MUGHAL	Gordon NIKOLIC	Steven Charles SHEWCHUK	Neil STEPHENS	Justin THOMAS	Total Votes Cast	Over Votes	Under Votes	Voter Eligible Turn Voters Out
Ward 6 Post Secondary Advance Vote	1	0	0	2	59	0	0	0	0	0	1	0	0	63	0	1	
Ward 6 City Wide Special Ballots	2	4	1	0	80	23	0	0	0	0	2	1	0	113	0	1	
Ward 6 Senior Accommodation Facility Vote	8	11	6	5	284	31	5	0	2	2	12	8	4	378	6	8	
Ward 6 Ward Base Advance Vote	40	25	8	26	1,225	114	9	13	30	8	43	9	20	1,570	0	28	
Ward Total	357	267	70	271	12,090	946	107	117	320	71	647	89	233	15,585	14	218	53,393 29.62%
	2.29%	1.71%	0.45%	1.74%	77.57%	6.07%	0.69%	0.75%	2.05%	0.46%	4.15%	0.57%	1.5%				
07-01 Northmount School	11	8	5	9	422	63	2	4	21	8	46	8	15	622	1	15	
07-02 Londonderry Community League	7	8	6	11	376	60	3	1	14	3	42	5	10	546	0	6	
07-03 Glengarry School	10	7	10	10	376	65	3	5	8	5	25	2	12	538	0	7	
07-04 St. Vladimir School	5	9	5	22	505	93	3	7	15	4	53	4	18	743	1	11	
07-05 Killarney Community League	10	7	6	9	320	56	5	1	13	2	19	3	18	469	0	5	
07-06 Princeton School	9	6	2	16	376	60	0	4	12	6	25	3	15	- 534	0	9	
07-07 St. Gerard School	22	17	10	28	542	83	10	8	25	21	37	4	25	832	2	12	
07-08 Montrose School	8	10	4	10	311	52	7	2	10	9	31	2	11	467	0	2	
07-09 St. Leo School	9	21	11	10	423	50	8	6	12	5	29	8	18	610	0	10	
07-10 St. Bernadette School	25	14	6	35	645	130	5	3	23	1	64	5	23	979	1	10	
07-11 Delton School	32	21	10	19	702	56	9	24	23	8	37	5	21	967	0	17	
07-12 Parkdale Cromdale Community League	14	11	5	14	353	38	8	7	11	5	19	3	11	499	0	18	

EDMONTON

2017



2017 Official Election Results (By Voting Station)

Election Day: October 16th, 2017

#### Mayor

Voting Station	Taz BOUCHIER	Mike BUTLER	Ron COUSINEAU	Carla FROST	Don IVESON	Don KOZIAK	Bob (Robert) LIGERTWOOD	Henry MAK	Fahad MUGHAL	Gordon NIKOLIC	Steven Charles SHEWCHUK	Neil STEPHENS	Justin THOMAS	Total Votes Cast	Over Votes	Under Votes	Eligible Voters	Voter Turn Out
07-13 Virginia Park School	12	11	1	11	295			4	8	2			7	- 408	0	4		
07-14 Mount Royal School	21	19	2	13	960	73	3	3	26	4	51	4	26	- 1,205	0	27		
07-15 Beverly Heights Community League	10	19	8	15	514	95	5	5	13	9	44	2	20	- 759	0	12		
07-16 Ivor Dent School	11	8	3	9	349	52	5	6	5	2	18	3	13	- 484	1	5		
Ward 7 City Wide Hospital Vote	1	2	1	1	23	5	0	0	0	2	1	0	2	- 38	0	1		
Ward 7 Post Secondary Advance Vote	0	1	0	0	26	0	0	0	0	0	0	0	1	- 28	0	0		
Ward 7 City Wide Special Ballots	0	1	0	1	25	2	0	0	0	1	0	1	0	- 31	0	1		
Ward 7 Senior Accommodation Facility Vote	5	5	1	1	95	18	0	1	0	1	3	1	3	- 134	1	1		
Ward 7 Ward Base Advance Vote	16	21	7	14	656	99	4	11	20	3	65	1	22	- 939	0	16		
Ward Total	238	226	103	258	8,294	1,176	82	102	259	101	635	67	291	- 11,832	7	189	46,056	26.12%
	2.01%	1.91%	0.87%	2.18%	70.1%	9.94%	0.69%	0.86%	2.19%	0.85%	5.37%	0.57%	2.46%	L		]		
08-01 St. Gabriel School	11	14	5	18	782	103	4	4	67	4	78	12	31	1,133	0	15		
08-02 Ecrost Hoights School	11	20	2	10	767	72	5	6	25	4	59	6	22	- 1.020	0			

08-02 Forest Heights School	11	20	3	10	767	73	5	6	25	4	58	6	32	1,02	0 0	8
08-03 Argyll Centre	6	10	3	6	320	29	3	2	10	1	30	2	22	44	<b>I</b> 0	9
08-04 Hardisty School	16	13	1	9	581	58	3	4	26	3	44	3	25	78	<b>5</b> 0	8
08-05 Gold Bar School	17	21	1	13	519	64	3	2	22	0	34	7	19	72	2 0	7
08-06 Ecole Publique Gabrielle-Roy	25	18	6	13	718	46	5	5	32	1	49	4	15	93	0	10
08-07 Holyrood School	33	14	3	16	756	86	1	5	27	1	59	5	19	1,02	<b>i</b> 0	13



#### Office of the City Clerk

2017 Official Election Results (By Voting Station)

Election Day: October 16th, 2017

#### Mayor

Voting Station	Taz BOUCHIER	Mike BUTLER	Ron COUSINEAU	Carla FROST	Don IVESON	Don KOZIAK	Bob (Robert) LIGERTWOOD	Henry MAK	Fahad MUGHAL	Gordon NIKOLIC	Steven Charles SHEWCHUK	Neil STEPHENS	Justin THOMAS	Total Votes Cast	Over Votes	Under Votes	Eligible Voters	Voter Turn Out
08-08 Clara Tyner School	29	21	10	23	1,379	144	19	4	28	7	121	6	33	1,824	0	20		
08-09 Windsor Park School	6	4	1	7	323	26	2	6	8	0	32	1	8	424	0	2		
08-10 Garneau School	13	6	1	5	493	19	3	2	9	2	12	2	7	574	1	5		
08-11 Strathcona Baptist Church	15	4	1	6	406	14	1	2	18	1	13	2	11	494	0	2		
08-12 King Edward School	21	14	0	6	581	51	5	2	18	3	27	4	8	740	0	11		
08-13 Edmonton Moravian Church	13	5	2	7	630	24	3	6	12	3	27	2	9	743	0	12		
08-14 Ecole Maurice Lavallee	19	12	7	17	957	80	11	3	25	2	42	4	25	1,204	0	17		
08-15 Waverley School	21	26	5	20	876	93	10	3	14	3	76	3	18	1,168	0	8		
08-16 McKernan Baptist Church	30	8	2	13	1,019	49	6	7	19	2	53	4	11	1,223	1	26		
08-17 City Arts Centre	17	2	1	4	294	16	1	1	8	2	14	1	8	369	0	2		
08-18 Our Lady Of Mount Carmel School	43	8	6	13	708	39	3	3	17	5	37	2	10	894	0	2		
Ward 8 City Wide Hospital Vote	3	3	0	1	25	3	0	0	0	0	1	2	1	39	0	2		
Ward 8 Post Secondary Advance Vote	4	0	0	0	77	1	0	0	1	0	2	0	1	86	0	0		
Ward 8 City Wide Special Ballots	3	2	0	0	41	7	1	0	3	0	8	0	3	68	1	4		
Ward 8 Senior Accommodation Facility Vote	4	3	6	5	194	19	4	0	2	2	1	5	6	251	0	2		
Ward 8 Ward Base Advance Vote	17	13	5	13	739	38	12	2	27	2	34	1	26	929	0	12		
Ward Total	377	241	69	225	13,185	1,082	105	69	418	48	852	78	348	17,097	3	197	51,039	33.89%
	2.21%	1.41%	0.4%	1.32%	77.12%	6.33%	0.61%	0.4%	2.44%	0.28%	4.98%	0.46%	2.04%					





2017 Official Election Results (By Voting Station)

Election Day: October 16th, 2017

#### Mayor

Voting Station	Taz BOUCHIER		Ron COUSINEAU	Carla FROST	Don IVESON	Don KOZIAK	Bob (Robert) LIGERTWOOD	Henry MAK	Fahad MUGHAL	Gordon NIKOLIC	Steven Charles SHEWCHUK	Neil STEPHENS	Justin THOMAS	Total Votes Cast	Over Votes	Votes	Eligible Voters	Voter Turn Out
09-01 Riverbend School	16	14	14	18	1,013	112	3	16	39	10	89	9	30	1,383	0	37		
09-02 Brookside School	5	6	1	4	506	54	7	3	9	1	40	3	13	652	0	12		
09-03 Earl Buxton School	11	28	17	15	1,330	126	6	16	34	2	202	8	32	1,827	0	45		
09-04 George H. Luck School	6	21	22	18	1,297	125	22	30	44	7	172	10	58	1,832	0	35		
09-05 St. Thomas More Catholic Church	3	19	7	7	709	62	5	12	23	2	51	2	22	924	0	23		
09-06 Archbishop Joseph MacNeil School	9	35	15	17	673	23	9	18	56	9	57	10	34	965	0	19		
09-07 Esther Starkman School	12	20	17	4	926	43	5	13	23	4	55	2	23	1,147	2	15		
09-08 Holy Trinity Anglican Church Riverbend	10	13	15	14	907	38	12	12	41	6	41	8	34	1,151	0	16		
09-09 Nellie Carlson School	4	13	13	10	876	63	7	25	34	5	52	6	33	1,141	0	13		
09-10 St. John XXIII School	11	20	12	20	1,047	56	9	27	69	5	41	7	60	1,384	0	23		
09-11 Dr. Margaret-Ann Armour School	5	16	10	9	952	36	5	16	34	4	49	5	47	1,188	0	18		
09-12 Chappelle Gardens Residents Association	6	18	5	9	804	22	4	3	33	11	40	5	51	1,011	0	7		
09-13 Ellerslie Rugby Park	5	22	8	16	682	35	4	13	40	3	28	3	40	899	1	10		
09-14 Johnny Bright School	19	36	14	22	1,392	61	12	29	68	2	59	12	87	1,813	1	16		
Ward 9 City Wide Hospital Vote	0	1	0	0	14	1	0	0	0	0	0	0	1	17	0	2		
Ward 9 Post Secondary Advance Vote	1	0	0	1	33	0	1	2	0	1	1	0	0	40	0	0		
Ward 9 City Wide Special Ballots	0	2	1	0	61	1	1	0	0	0	1	1	0	- 68	0	1		
Ward 9 Senior Accommodation Facility Vote	1	1	1	2	112	5	0	2	0	0	3	0	2	129	0	7		
														_ L				





2017 Official Election Results (By Voting Station)

Election Day: October 16th, 2017

Mayor

Voting Station Ward 9 Ward Base Advance Vote	Taz BOUCHIER 33	Mike BUTLER 53	Ron COUSINEAU 32	Carla FROST 45	Don IVESON 3,101	Don KOZIAK 265	Bob (Robert) LIGERTWOOD	Henry MAK 119	Fahad MUGHAL 139	Gordon NIKOLIC 12	Steven Charles SHEWCHUK 223	Neil STEPHENS 23	Justin THOMAS 87	Total Votes Cast 4,148	Over Votes 6	Under Votes 112	Voter Eligible Turn Voters Out
Ward Total	156	338	204	231	16,435	1,128	129	356	686	84	1,204	114	654	21,719	10	411	53,435 41.43%
	0.72%	1.56%	0.94%	1.06%	75.67%	5.19%	0.59%	1.64%	3.16%	0.39%	5.54%	0.52%	3.01%				
10-01 Grandview Heights Community Centre	7	14	9	13	613	58	1	6	19	2	67	3	23	835	0	12	
10-02 Malmo School	17	12	3	14	994	72	4	5	33	1	64	3	19	1,241	0	13	
10-03 Parkallen School	21	9	2	10	637	27	8	4	19	0	25	4	15	781	0	10	
10-04 Allendale School	20	11	6	6	436	20	6	6	8	2	35	2	11	569	2	1	
10-05 Mount Pleasant School	12	7	5	9	632	56	8	3	22	10	56	5	26	851	0	10	
10-06 L.Y. Cairns School	12	14	1	10	349	26	2	0	14	2	32	3	14	479	0	3	
10-07 Vernon Barford School	12	19	9	5	657	87	11	10	56	3	72	8	27	976	1	27	
10-08 St. Boniface School	6	6	2	9	542	44	2	5	22	0	36	2	11	687	0	5	
10-09 St. Stanislaus School	15	29	7	15	983	76	11	4	32	7	81	5	29	1,294	0	19	
10-10 Duggan Community League	14	24	6	17	1,035	107	6	4	48	7	90	5	25	1,388	0	21	
10-11 Sweet Grass School	7	11	1	7	482	37	1	5	23	3	40	3	9	629	0	13	
10-12 St. Teresa School	9	20	12	15	710	70	8	12	50	1	41	7	36	991	0	9	
10-13 Southside Pentecostal Assembly	19	30	6	18	1,127	76	7	4	37	11	91	7	31	1,464	0	10	
10-14 Yellowbird East Community League	17	20	9	17	1,283	115	6	11	43	11	129	15	45	1,721	0	14	
10-15 George P. Nicholson School	19	30	19	10	1,170	91	9	22	71	7	143	11	73	1,675	0	25	



#### Office of the City Clerk

2017 Official Election Results (By Voting Station)

Election Day: October 16th, 2017

#### Mayor

Voting Station	Taz BOUCHIER	Mike BUTLER	Ron COUSINEAU	Carla FROST	Don IVESON	Don KOZIAK	Bob (Robert) LIGERTWOOD	Непгу МАК	Fahad MUGHAL	Gordon NIKOLIC	Steven Charles SHEWCHUK	Neil STEPHENS	Justin THOMAS	Total Votes Cast	Over Votes	Under Votes	Voter Eligible Turn Voters Out
10-16 Ellerslie Road Baptist Church	5	17	7	14	850	80	5	15	34	5	45	5	40	1,122	0	10	
10-17 Monsignor Fee Otterson School	5	25	10	17	666	35	2	25	45	6	29	10	32	907	0	8	
Ward 10 City Wide Hospital Vote	0	1	0	1	30	0	0	0	0	0	0	0	0	32	0	0	
Ward 10 Post Secondary Advance Vote	3	0	0	1	50	1	0	1	1	0	2	0	0	- 59	0	0	
Ward 10 City Wide Special Ballots	0	0	0	1	45	13	0	0	3	0	3	0	3	- 68	0	0	
Ward 10 Senior Accommodation Facility Vote	1	5	4	7	191	17	0	0	0	1	7	2	2	237	1	5	
Ward 10 Ward Base Advance Vote	14	17	7	30	1,343	114	10	17	65	2	105	17	39	1,780	2	27	
Ward Total	235	321	125	246	14,825	1,222	107	159	645	81	1,193	117	510	19,786	6	242	53,535 37.42%
	1.19%	1.62%	0.63%	1.24%	74.93%	6.18%	0.54%	0.8%	3.26%	0.41%	6.03%	0.59%	2.58%				
11-01 Ecole Joseph Moreau	20	16	3	6	951	56	8	3	16	5	34	4	22	1,144	0	15	
11-02 Donnan School	13	9	3	12	820	55	4	4	13	2	34	5	28	1,002	0	12	
11-03 Hazeldean School	20	20	5	16	842	89	8	2	13	6	54	7	38	1,120	1	5	
11-04 Avonmore School	21	21	9	23	630	61	3	2	15	5	46	8	16	860	1	6	
11-05 Twin Parks Community Hall	6	16	1	11	256	32	4	1	2	4	10	3	13	359	0	6	
11-06 Edith Rogers School	11	47	2	10	687	91	4	7	93	5	66	7	22	1,052	4	6	
11-07 Lee Ridge School	10	39	7	9	582	58	4	5	53	10	43	5	29	854	0	13	
11-08 Greenview School	2	16	2	10	549	64	1	0	11	1	34	8	10	708	0	8	
11-09 Jackson Heights School	11	33	2	12	594	61	6	11	65	3	38	9	40	- 885	1	8	



### Office of the City Clerk

2017 Official Election Results (By Voting Station)

Election Day: October 16th, 2017

#### Mayor

Voting Station	Taz BOUCHIER	Mike BUTLER	Ron COUSINEAU	Carla FROST	Don IVESON	Don KOZIAK	Bob (Robert) LIGERTWOOD	Henry MAK	Fahad MUGHAL	Gordon NIKOLIC	Steven Charles SHEWCHUK	Neil STEPHENS	Justin THOMAS	Total Votes Cast	Over Votes	Under Votes	Voter Eligible Turn Voters Out
11-10 Hillview School	7	20	2	17	520	47	4	1	25	4	45	6	14	712	0	10	
11-11 St. Kateri School	11	50	10	29	788	72	5	8	52	5	52	6	43	1,131	2	16	
11-12 Kameyosek School	17	26	5	8	469	46	3	10	30	3	38	9	7	671	3	2	
11-13 Meyonohk School	14	22	1	2	432	35	3	3	12	3	32	6	13	- 578	0	5	
11-14 Churchill Manor Retirement Residence	5	8	2	8	328	30	1	3	13	1	12	4	15	430	0	8	
11-15 Dan Knott School	9	31	8	23	956	105	3	5	26	7	72	2	37	1,284	0	15	
11-16 Ekota School	7	16	1	6	356	34	0	4	18	2	24	3	25	496	0	6	
11-17 St. Richard School	15	35	5	14	739	78	5	11	42	8	60	12	35	1,059	0	13	
Ward 11 City Wide Hospital Vote	0	0	1	2	17	1	1	0	0	0	2	0	0	- 24	0	0	
Ward 11 Post Secondary Advance Vote	0	0	0	1	25	1	0	0	0	0	0	1	0	- 28	0	0	
Ward 11 City Wide Special Ballots	0	0	0	0	29	2	0	0	1	0	4	0	0	36	0	0	
Ward 11 Senior Accommodation Facility Vote	3	6	0	1	113	11	1	0	0	2	0	4	3	144	1	3	
Ward 11 Ward Base Advance Vote	24	44	9	38	1,384	144	13	20	76	11	56	17	34	1,870	1	15	
Ward Total	226	475	78	258	12,067	1,173	81	100	576	87	756	126	444	16,447	14	172	47,539 34.99%
	1.37%	2.89%	0.47%	1.57%	73.37%	7.13%	0.49%	0.61%	3.5%	0.53%	4.6%	0.77%	2.7%				
							-										
12-01 Velma E. Baker School	11	55	6	13	769	68	7	4	47	3	58	3	51	1,095	0	15	

12-01 Velma E. Baker School	11	55	6	13	769	68	7	4	47	3	58	3	51	1,095	0	15
12-02 Father Michael Troy School	16	74	5	21	808	62	3	8	167	9	28	7	62	1,270	0	31
12-03 A. Blair McPherson School	13	46	4	10	444	19	4	2	54	3	15	6	50	670	0	26



### Office of the City Clerk

2017 Official Election Results (By Voting Station)

Election Day: October 16th, 2017

#### Mayor

Voting Station	Taz BOUCHIER	Mike BUTLER	Ron COUSINEAU	Carla FROST	Don IVESON	Don KOZIAK	Bob (Robert) LIGERTWOOD	Henry MAK	Fahad MUGHAL	Gordon NIKOLIC	Steven Charles SHEWCHUK	Neil STEPHENS	Justin THOMAS	Total Votes Cast	Over Votes	Under Votes	Eligible Voters	Voter Turn Out
12-04 Minchau School	2	29	2	6	395	46	2	5	17	3	29	4	15	555	0	7		
12-05 Kate Chegwin School	8	44	5	12	709	56	4	3	43	3	37	5	27	956	0	17		
12-06 Sunrise Community Church	11	56	6	15	570	26	3	6	82	2	16	9	54	856	0	16		
12-07 T. D. Baker School	7	15	2	9	333	23	3	1	29	2	14	2	20	460	0	3		
12-08 Daly Grove School	11	24	2	9	355	37	3	3	43	3	10	5	20	525	0	7		
12-09 Crawford Plains School	7	29	3	14	552	56	1	2	38	9	36	9	31	787	0	1		
12-10 Ellerslie Primary School	6	24	0	9	420	16	2	0	58	1	29	2	10	- 577	0	15		
12-11 Grace Point Church of God	13	33	6	14	449	17	0	5	64	6	14	6	24	- 651	1	7		
12-12 Father Michael Mireau School	15	60	5	10	967	40	2	2	55	4	43	5	39	1,247	0	22		
12-13 Michael Strembitsky School	4	20	5	10	755	12	2	2	38	6	37	7	33	931	0	11		
12-14 Corpus Christi School	10	49	7	13	613	19	3	4	112	1	25	5	58	919	1	19		
12-15 Meadowlands Baptist Church	11	49	3	10	401	8	4	5	99	4	12	11	57	674	0	13		
Ward 12 City Wide Hospital Vote	0	1	0	0	15	1	0	0	0	0	0	0	0	- 17	0	1		
Ward 12 Post Secondary Advance Vote	0	0	0	0	26	0	1	0	1	0	0	0	1	- 29	0	0		
Ward 12 City Wide Special Ballots	1	0	0	0	12	2	0	0	3	0	0	0	0	- 18	0	0		
Ward 12 Senior Accommodation Facility Vote	3	1	0	1	63	4	1	0	0	0	0	1	0	- 74	0	0		





2017 Official Election Results (By Voting Station)

Election Day: October 16th, 2017

#### Mayor

Voting Station		Taz BOUCHIER	Mike BUTLER	Ron COUSINEAU	Carla FROST	Don IVESON	Don KOZIAK	Bob (Robert) LIGERTWOOD	Henry MAK	Fahad MUGHAL	Gordon NIKOLIC	Steven Charles SHEWCHUK	Neil STEPHENS	Justin THOMAS	Total Votes Cast	Over Votes	Under Votes	Eligible Voters	Voter Turn Out
Ward 12 Ward Base Advance Vote		57	133	24	41	1,277	79	21	14	217	12	52	30	125	2,082	0	97		
	Ward Total	206	742	85	217	9,933	591	66	66	1,167	71	455	117	677	14,393	2	308	55,112	26.68%
		1.43%	5.16%	0.59%	1.51%	69.01%	4.11%	0.46%	0.46%	8.11%	0.49%	3.16%	0.81%	4.7%		•			
												I							

	Race Total	2782	4028	1252	3067	141182	13204	1129	1531	6626	1062	9716	1231	4976	191,786	82	2,958	618,564	31.5%
-		1.45%	2.1%	0.65%	1.6%	73.61%	6.88%	0.59%	0.8%	3.45%	0.55%	5.07%	0.64%	2.59%				-	

Notes:



### Office of the City Clerk

2017 Official Election Results (By Voting Station)

Election Day: October 16th, 2017

#### Councillor - Ward 01

Voting Station 01-01 Westview Village Community	Randy ALLEN 71	Reuben AVELLANA 29	Andrew KNACK 424	Dave OLIVIER 221	Vo	otal otes Cast 745	Over Votes 0	Under Votes 17	Eligible Voters	Voter Turn Out
Hall										
01-02 Our Lady Of Peace School	63	20				653	0	14		
01-03 Britannia School	84	54	519			874	0	28		
01-04 Winterburn School	55	128	720	108	1	1,011	0	14		
01-05 LaPerle School	65	54	595	160		874	0	32		
01-06 Beulah Alliance Church	53	69	434	122		678	0	24		
01-07 St. Thomas More School	103	74	650	176	1	1,003	0	32		
01-08 Crestwood School	45	45	550	160		800	0	15		
01-09 West Meadows Baptist Church	99	90	1,141	172	1	1,502	1	21		
01-10 Belmead School	55	82	488	98		723	0	26		
01-11 Aldergrove School	72	50	591	140		853	0	24		
01-12 Annunciation School	36	44	328	52		460	1	7		
01-13 Meadowlark School	46	49	582	129		806	0	10		
01-14 Ecole Notre-Dame	28	38	309	122		497	0	13		
01-15 Parkview School	40	39	773	221	1	1,073	0	14		
Ward 1 City Wide Hospital Vote	6	1	16	4		27	0	6		
Ward 1 Post Secondary Advance Vote	0	0	17	3		20	0	0		
Ward 1 City Wide Special Ballots	9	4	53	9		75	0	6		

Printed: Wednesday, October 18, 2017



#### Office of the City Clerk

2017 Official Election Results (By Voting Station)

Election Day: October 16th, 2017

#### **Councillor - Ward 01**

Voting Station	Randy ALLEN	Reuben AVELLANA	Andrew KNACK	Dave OLIVIER	
Ward 1 Senior Accommodation Facility Vote	15	7	141	24	
Ward 1 Ward Base Advance Vote	121	89	1,340	253	
Ward Total	1,066	966	10,091	2,541	
	7.27%	6.59%	68.81%	17.33%	

1066

966

10091

2541

17.33%

Total Votes Cast	Over Votes	Under Votes	Eligible Voters	Voter Turn Out
187	0	26		
1,803	0	34		
14,664	2	363	51,522	29.17%

	14,664	2	363	51,522	29.17%
--	--------	---	-----	--------	--------

7.27% 6.59% 68.81%

**Race Total** 

Notes:

Page 18 of 97

Office of the City Clerk

3rd Floor, City Hall 1 Sir Winston Churchill Square NW Edmonton, Alberta T5J 2R7 Ph: (780) 496-8008 Fax: (780) 498-7058



2017 Official Election Results (By Voting Station)

Election Day: October 16th, 2017

#### Councillor - Ward 02

Voting Station	Bev ESSLINGER	Ali HAYMOUR	Shelley TUPPER	Total Votes Cast	Over Votes	Under Votes	Eligible Voters	Votei Turn Out
02-01 Elizabeth Finch School	854	377	190	1,421	0	20		
02-02 Gateway Alliance Church	807	369	165	1,341	0	36		
02-03 Katherine Therrien School	413	253	151	817	0	24		
02-04 St. Timothy School	271	198	82	551	0	21		
02-05 Major-General Griesbach School	576	155	104	835	6 0	25		
02-06 St. Mark School	609	194	180	983	6 0	30		
02-07 Athlone School	324	143	129	596	6 0	13		
02-08 St. Angela School	270	163	151	584	0	18		
02-09 Kensington School	232	148	409	789	0 0	9		
02-10 Scott Robertson School	262	141	128	531	0	22		
02-11 Calder Community League	238	121	176	535	6 0	14		
02-12 Lauderdale School	227	121	118	466	6 0	10		
02-13 Prince Charles School	371	130	123	624	0	17		
02-14 Westwood Community League	327	87	96	510	0 0	13		
02-15 Inglewood School	669	203	213	1,085	5 1	38		
Ward 2 City Wide Hospital Vote	11	6	8	25	6 0	7		
Ward 2 Post Secondary Advance Vote	17	9	5	31	0	0		
Ward 2 City Wide Special Ballots	23	6	5	34	0	1		





2017 Official Election Results (By Voting Station)

Election Day: October 16th, 2017

#### Councillor - Ward 02

Voting Station	Bev ESSLINGER	Ali HAYMOUR	Shelley TUPPER		Total Votes Cast	Over Votes	Under Votes	Eligible Voters	Voter Turn Out
Ward 2 Senior Accommodation Facility Vote	333	92	127		552	3	74		
Ward 2 Ward Base Advance Vote	641	324	223		1,188	0	23		
Ward Total	7,475	3,240	2,783		13,498	4	415	53,404	26.06%
	55.38%	24%	20.62%	-					

13,498

415

4

53,404 26.06%

Race Total	7475	3240	2783
	55.38%	24%	20.62%

Notes:



2017 Official Election Results (By Voting Station)

Election Day: October 16th, 2017

### Councillor - Ward 03

Voting Station	Jon DZIADYK	Dave LOKEN	John (Giovanni) OPLANICH	Karen PRINCIPE	Sarmad RASHEED	Total Votes Cast	Over Votes	Under Votes	Eligible Voters	Voter Turn Out
03-01 St. Charles Catholic Church	399	212	185	211	125	1,132	0	14		
03-02 Baturyn School	306	291	189	157	95	1,038	0	16		
03-03 Lago Lindo School	268	275	88	200	81	912	0	13		
03-04 Bishop Greschuk School	282	232	84	314	42	954	0	18		
03-05 St. John Bosco School	400	389	123	431	113	1,456	0	17		
03-06 St. Lucy School	420	281	143	188	99	1,131	1	20		
03-07 Mary Butterworth School	200	210	83	110	116	719	0	7		
03-08 Bishop Savaryn School	374	275	96	193	142	1,080	2	15		
03-09 North Edmonton Christian Fellowship	121	137	40	109	48	455	0	5		
03-10 Florence Hallock School	159	175	70	179	72	655	0	11		
03-11 John Barnett School	127	115	42	187	71	542	1	9		
03-12 Evansdale School	183	243	83	196	96	 801	1	15		
03-13 J.A. Fife School	237	294	90	238	72	931	0	11		
03-14 St. Charles Catholic Church	342	162	118	134	52	808	0	7		
Ward 3 City Wide Hospital Vote	1	7	1	7	2	 18	0	3		
Ward 3 Post Secondary Advance Vote	6	15	2	8	0	31	0	0		
Ward 3 City Wide Special Ballots	5	6	1	6	0	 18	0	0		
Ward 3 Senior Accommodation Facility Vote	2	4	4	7	0	 17	0	9		

Office of the City Clerk



2017 Official Election Results (By Voting Station)

Election Day: October 16th, 2017

#### Councillor - Ward 03

Voting Station	Jon DZIADYK	Dave LOKEN	John (Giovanni) OPLANICH	Karen PRINCIPE	Sarmad RASHEED	
Ward 3 Ward Base Advance Vote	522	567	205	460	267	
Ward Total	4,354	3,890	1,647	3,335	1,493	
	29.58%	26.43%	11.19%	22.66%	10.14%	

Race Total	4354	3890	1647	3335	1493
	29.58%	26.43%	11.19%	22.66%	10.14%

Total Votes Cast	Over Votes	Under Votes	Eligible Voters	Voter Turn Out
 2,021	3	32		
 14,719	8	222	49,445	30.23%
14,719	8	222	49,445	30.23%

'ON

ED)

Notes:

# Office of the City Clerk

2017 Official Election Results (By Voting Station)

Election Day: October 16th, 2017

#### Councillor - Ward 04

Voting Station	Felix AMENAGHAWON (AMEN)	Rocco CATERINA	Justin DRAPER	Beatrice Kerubo GHETTUBA	Sam HACHEM	Hassan HAYMOUR	Wade IZZARD	Emerson MAYERS	Martin NARSING	Aaron PAQUETTE	Alison POSTE	Tricia VELTHUIZEN	Total Votes Cast	Over Votes	Under Votes	Eligible Voters	Voter Turn Out
04-01 Kingsway Legion Branch 175	30	142	49	57	16	108	2	6	51	224	97	84	 866	1	5		
04-02 Evergreen Community Centre	5	100	33	18	11	43	3	7	15	152	50	122	 559	0	7		
04-03 Edmonton Christian Northeast School	56	221	65	71	27	205	6	15	105	262	187	133	 1,353	1	21		
04-04 Dr. Donald Massey School	21	170	60	55	8	133	1	5	64	247	125	108	 997	1	11		
04-05 McLeod Community League	9	138	13	27	10	48	1	7	56	131	79	63	 582	0	4		
04-06 North Edmonton Alliance Church	33	150	70	35	13	73	5	21	75	231	130	104	 940	0	12		
04-07 York School	22	121	51	36	12	31	4	4	43	192	104	69	 689	1	17		
04-08 St. Bonaventure School	32	98	96	61	23	37	2	5	47	149	81	52	 683	0	7		
04-09 Kirkness School	15	64	50	30	7	35	1	6	24	165	67	69	 533	4	8		
04-10 Fraser School	11	118	46	34	18	56	4	10	59	180	84	93	 713	0	1		
04-11 Bannerman School	20	70	74	30	12	38	3	6	49	118	75	69	 564	2	7		
04-12 Belvedere Community League	11	152	41	43	16	51	4	14	31	217	100	67	 747	0	16		
04-13 Homesteader School	31	133	73	37	13	59	4	6	44	180	87	51	 718	1	7		
04-14 Belmont School	66	143	58	30	17	42	2	17	111	162	120	83	 851	0	9		
04-15 Anne Fitzgerald School	22	138	59	14	18	29	2	7	50	160	77	105	 681	0	3		
04-16 Overlanders School	24	131	61	22	26	51	2	8	42	203	65	50	 685	0	5		
Ward 4 City Wide Hospital Vote	2	11	7	1	2	4	4	3	1	5	1	1	 42	0	6		
Ward 4 Post Secondary Advance Vote	1	2	1	1	0	1	0	0	1	6	2	0	 15	1	0		
Ward 4 City Wide Special Ballots	1	5	1	2	0	2	0	1	5	5	7	8	 37	0	0		



2017 Official Election Results (By Voting Station)

Election Day: October 16th, 2017

#### Councillor - Ward 04

Voting Station	Felix AMENAGHAWON (AMEN)	Rocco CATERINA	Justin DRAPER	Beatrice Kerubo GHETTUBA	Sam HACHEM	Hassan HAYMOUR	Wade IZZARD	Emerson MAYERS	Martin NARSING	Aaron PAQUETTE	Alison POSTE	Tricia VELTHUIZEN	Total Votes Cast	Over Votes	Under Votes	Eligible Voters	Voter Turn Out
Ward 4 Senior Accommodation Facility Vote	3	8	5	2	0	2	0	1	2	6	3	51	 83	0	9		
Ward 4 Ward Base Advance Vote	63	402	132	159	30	202	3	26	222	460	294	190	 2,183	2	23		
Ward Total	478	2,517	1,045	765	279	1,250	53	175	1,097	3,455	1,835	1,572	 14,521	14	178	54,540	26.98%
	3.29%	17.33%	7.2%	5.27%	1.92%	8.61%	0.36%	1.21%	7.55%	23.79%	12.64%	10.83%					

Race Total	478	2517	1045	765	279	1250	53	175	1097	3455	1835	1572
	3.29%	17.33%	7.2%	5.27%	1.92%	8.61%	0.36%	1.21%	7.55%	23.79%	12.64%	10.83%

14,521	14	178	54,540	26.98%

Notes:

### Office of the City Clerk



2017 Official Election Results (By Voting Station)

Election Day: October 16th, 2017

#### Councillor - Ward 05

Voting Station	Philip Michael (Phil) ASHER	Nafisa BOWEN	Sarah HAMILTON	Miranda JIMMY	Brian KENDRICK	Dawn NEWTON	Svetlana PAVLENKO	James PRENTICE	David XIAO	Total Votes Cast	Over Votes	Under Votes	Eligible Voters	Voter Turn Out
05-01 Thorncliffe School	6	38	103	85	13	60	27	22	60	 414	0	10		
05-02 Elmwood School	4	26	208	66	17	89	21	31	134	596	2	11		
05-03 Lynnwood School	20	66	283	86	19	66	19	23	113	695	2	13		
05-04 Laurier Heights School	10	40	334	115	16	233	34	20	121	 923	1	9		
05-05 West Edmonton Christian Assembly	11	94	463	147	30	166	63	57	451	 1,482	1	9		
05-06 Lymburn School	11	72	313	160	24	124	57	46	262	 1,069	0	14		
05-07 Blessed Oscar Romero School	15	50	217	101	21	71	78	33	125	 711	1	16		
05-08 Westridge-Wolf Willow Community League	38	70	658	127	26	231	89	27	268	 1,534	1	13		
05-09 Patricia Heights School	12	235	344	135	10	181	37	25	69	 1,048	3	7		
05-10 Ormsby School	13	48	374	115	14	117	60	54	210	 1,005	0	19		
05-11 Sister Annata Brockman School	1	40	197	118	9	74	11	29	243	 722	0	8		
05-12 Bessie Nichols School	12	83	482	151	20	171	72	89	443	 1,523	0	16		
05-13 Michael A. Kostek School	12	96	709	186	27	176	95	68	290	 1,659	1	12		
05-14 S. Bruce Smith School	19	89	662	155	13	175	76	43	188	 1,420	0	14		
Ward 5 City Wide Hospital Vote	1	1	5	0	0	5	2	2	6	 22	0	1		
Ward 5 Post Secondary Advance Vote	0	3	8	11	0	2	2	0	8	 34	0	1		
Ward 5 City Wide Special Ballots	0	6	7	6	0	7	3	0	34	 63	0	0		
Ward 5 Senior Accommodation Facility Vote	3	6	60	24	9	31	54	17	69	 273	0	19		



### Office of the City Clerk

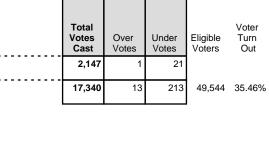
2017 Official Election Results (By Voting Station)

Election Day: October 16th, 2017

#### **Councillor - Ward 05**

Voting Station	Philip Michael (Phil) ASHER	Nafisa BOWEN	Sarah HAMILTON	Miranda JIMMY	Brian KENDRICK	Dawn NEWTON	Svetlana PAVLENKO	James PRENTICE	David XIAO	Total Votes Cast	Over Votes	Under Votes	Eligible Voters	Voter Turn Out
Ward 5 Ward Base Advance Vote	28		729		36	216	153	74		 2,147	1	21	1	
Ward To	al 216	1,165	6,156	2,065	304	2,195	953	660	3,626	 17,340	13	213	49,544	35.46%
L	1.25%	6.72%	35.5%	11.91%	1.75%	12.66%	5.5%	3.81%	20.91%				1	
Race Tot	al 216	1165	6156	2065	304	2195	953	660	3626	17,340	13	213	1	35.46%

Race Total	216	1165	6156	2065	304	2195	953	660	3626
	1.25%	6.72%	35.5%	11.91%	1.75%	12.66%	5.5%	3.81%	20.91%



17,340	13	213	49,544	35.46%

Notes:

### Office of the City Clerk

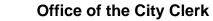


2017 Official Election Results (By Voting Station)

Election Day: October 16th, 2017

#### Councillor - Ward 06

Voting Station	Bill KNIGHT	Scott MCKEEN	Adil PIRBHAI	Tish George PROUSE		Total Votes Cast	Over Votes	Under Votes	Eligible Voters	Voter Turn Out
06-01 Grovenor School	441	507	7	174		1,129	4	18		
06-02 North Glenora Community League	284	337	12	111		744	0	3		
06-03 Westglen School	299	555	13	213		1,080	0	22		
06-04 St. Catherine School	270	286	31	95		682	0	24		
06-05 St. John's Cultural Centre	88	158	21	60		327	0	13		
06-06 Boys & Girls Clubs Of Canada	168	176	13	62		419	0	26		
06-07 St. Vincent School	521	433	19	212		1,185	0	6		
06-08 Robertson-Wesley United Church	211	328	10	99		648	1	13		
06-09 Kiwanis Place	196	350	22	63		631	0	20		
06-10 Hellenic-Canadian Community Culture Centre	149	282	32	64		527	1	17		
06-11 First Baptist Church	174	396	19	66		655	0	16		
06-12 St. Teresa of Calcutta School	178	268	39	68		553	3	14		
06-13 Oliver School	488	630	42	156	Τ	1,316	2	37		
06-14 Grace Lutheran Church	192	392	17	86	Τ	687	1	27		
06-15 First Church Of Christ Scientist	133	342	17	67	Τ	559	1	17		
06-16 Riverdale School	188	371	5	136	T	700	0	12		
06-17 Grandin School	228	402	24	85		739	0	23		





2017 Official Election Results (By Voting Station)


Election Day: October 16th, 2017

#### Councillor - Ward 06

Voting Station	Bill KNIGHT	Scott MCKEEN	Adil PIRBHAI	Tish George PROUSE	Total Votes Cast	Over Votes	Under Votes	Eligible Voters	Voter Turn Out
06-18 Rossdale Community League	160	345	24	97	626	0	18		
Ward 6 City Wide Hospital Vote	30	40	4	8	82	0	21		
Ward 6 Post Secondary Advance Vote	14	42	3	2	61	0	3		
Ward 6 City Wide Special Ballots	53	51	1	8	113	0	1		
Ward 6 Senior Accommodation Facility Vote	81	193	19	50	343	0	49		
Ward 6 Ward Base Advance Vote	412	890	35	220	1,557	0	41		
Ward Total	4,958	7,774	429	2,202	15,363	13	441	53,393	29.62%
	32.27%	50.6%	2.79%	14.33%		5		•	

EDMONTON

Race Total	4958	7774	429	2202
	32.27%	50.6%	2.79%	14.33%



Notes:



#### Office of the City Clerk

2017 Official Election Results (By Voting Station)

Election Day: October 16th, 2017

### Councillor - Ward 07

Voting Station	Kris ANDREYCHUK	Tony CATERINA	Andrzej GUDANOWSKI	Liz JOHN-WEST	Matthew KLEYWEGT	Mimi WILLIAMS	Vo	otal otes ast	Over Votes	Under Votes	Eligible Voters	Voter Turn Out
07-01 Northmount School	143	310	15	45	22	90		625	1	12		
07-02 Londonderry Community League	152	252	7	36	12	87		546	0	6		
07-03 Glengarry School	131	243	4	66	14	71		529	0	16		
07-04 St. Vladimir School	212	339	12	55	7	115		740	0	15		
07-05 Killarney Community League	118	199	22	42	11	76		468	0	6		
07-06 Princeton School	131	250	26	42	9	76		534	0	9		
07-07 St. Gerard School	283	234	22	92	24	168		823	3	20		
07-08 Montrose School	126	176	7	52	13	89		463	0	6		
07-09 St. Leo School	219	208	17	42	18	107		611	0	9		
07-10 St. Bernadette School	224	367	37	113	40	194		975	1	14		
07-11 Delton School	304	213	24	140	46	237		964	0	20		
07-12 Parkdale Cromdale Community League	135	115	4	62	11	179		506	0	11		
07-13 Virginia Park School	160	104	4	51	13	74		406	0	6		
07-14 Mount Royal School	696	185	10	87	26	214	1	1,218	0	14		
07-15 Beverly Heights Community League	328	215	12	56	24	123		758	0	13		
07-16 Ivor Dent School	127	184	11	67	12	84		485	0	5		
Ward 7 City Wide Hospital Vote	5	16	1	4	2	5		33	0	6		



### Office of the City Clerk

2017 Official Election Results (By Voting Station)

Election Day: October 16th, 2017

### Councillor - Ward 07

Voting Station	Kris ANDREYCHUK	Tony CATERINA	Andrzej GUDANOWSKI	Liz JOHN-WEST	Matthew KLEYWEGT	Mimi WILLIAMS	Total Votes Cast	Over Votes	Under Votes	Eligible Voters	Voter Turn Out
Ward 7 Post Secondary Advance Vote	11	5	0	1	2	9	28	0	0		
Ward 7 City Wide Special Ballots	11	10	1	3	1	6	 32	0	0	1	
Ward 7 Senior Accommodation Facility Vote	27	50	9	9	4	16	115	0	21		
Ward 7 Ward Base Advance Vote	309	342	22	88	30	144	935	0	20		
Ward Total	3,852	4,017	267	1,153	341	2,164	 11,794	5	229	46,056	26.12%
	32.66%	34.06%	2.26%	9.78%	2.89%	18.35%					

EDMONTON

Race Total	3852	4017	267	1153	341	2164
	32.66%	34.06%	2.26%	9.78%	2.89%	18.35%

11,794	5	229	46,056	26.12%

Notes:

2017 Official Election Results (By Voting Station)

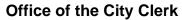
Election Day: October 16th, 2017

### Councillor - Ward 08

Voting Station	Rob BERNSHAW	Kirsten GOA	Ben HENDERSON	James KOSOWAN	Eli SCHRADER	Heather WORKMAN	Total Votes Cast	Over Votes	Under Votes	Eligible Voters	Voter Turn Out
08-01 St. Gabriel School	44	118	295	467	185	24	1,133	0	15		
08-02 Forest Heights School	56	220	394	164	133	30	997	1	30		
08-03 Argyll Centre	39	89	151	85	65	14	443	1	9		
08-04 Hardisty School	40	116	241	211	145	27	780	0	14		
08-05 Gold Bar School	42	136	220	137	171	18	724	0	5		
08-06 Ecole Publique Gabrielle-Roy	30	188	286	259	140	27	930	1	16		
08-07 Holyrood School	55	201	357	297	85	27	1,022	0	16		
08-08 Clara Tyner School	117	335	610	423	226	87	1,798	0	46		
08-09 Windsor Park School	3	69	228	54	47	17	418	0	8		
08-10 Garneau School	18	189	254	33	47	21	562	2	16		
08-11 Strathcona Baptist Church	7	166	209	28	43	26	479	0	17		
08-12 King Edward School	24	278	250	61	85	33	731	0	20		
08-13 Edmonton Moravian Church	9	345	240	94	38	18	744	0	11		
08-14 Ecole Maurice Lavallee	42	250	361	390	97	45	1,185	0	36		
08-15 Waverley School	57	245	403	269	127	51	1,152	0	24		
08-16 McKernan Baptist Church	21	290	544	131	188	45	1,219	2	29		
08-17 City Arts Centre	11	93	170	27	48	14	363	0	8		
08-18 Our Lady Of Mount Carmel School	24	254	407	79	76	33	873	0	23		

EDMONTON

2017



2017 Official Election Results (By Voting Station)

Election Day: October 16th, 2017

#### Councillor - Ward 08

Voting Station	Rob BERNSHAW	Kirsten GOA	Ben HENDERSON	James KOSOWAN	Eli SCHRADER	Heather WORKMAN	Total Votes Cast	Over Votes	Under Votes	Eligible Voters	Voter Turn Out
Ward 8 City Wide Hospital Vote	6	7	12	7	1	2	35	0	6		
Ward 8 Post Secondary Advance Vote	2	33	32	12	6	0	85	0	1		
Ward 8 City Wide Special Ballots	2	24	22	13	6	5	72	0	1		
Ward 8 Senior Accommodation Facility Vote	14	15	145	14	21	22	231	1	21		
Ward 8 Ward Base Advance Vote	25	229	404	175	76	29	938	0	3		
Ward Total	688	3,890	6,235	3,430	2,056	615	16,914	8	375	51,039	33.89%
	4.07%	23%	36.86%	20.28%	12.16%	3.64%				-	

EDMONTON

Race Total	688	3890	6235	3430	2056	615
	4.07%	23%	36.86%	20.28%	12.16%	3.64%

3rd Floor, City Hall 1 Sir Winston Churchill Square NW Edmonton, Alberta T5J 2R7 Ph: (780) 496-8008 Fax: (780) 498-7058

	16,914	8	375	51,039	33.89%
--	--------	---	-----	--------	--------

Notes:

2017 Official Election Results (By Voting Station)

Election Day: October 16th, 2017

### Councillor - Ward 09

Voting Station	Rob AGOSTINIS	Tim CARTMELL	Mark HOPE	Payman PARSEYAN	Sandy PON	Total Votes Cast	Over Votes	Under Votes	Eligible Voters	Voter Turn Out
09-01 Riverbend School	406	665	50	96	176	1,393	0	27		
09-02 Brookside School	138	362	22	47	86	655	0	9		
09-03 Earl Buxton School	429	943	39	116	317	1,844	0	28		
09-04 George H. Luck School	558	814	33	190	249	1,844	0	23		
09-05 St. Thomas More Catholic Church	210	453	33	120	113	929	0	18		
09-06 Archbishop Joseph MacNeil School	235	363	40	160	172	970	0	14		
09-07 Esther Starkman School	291	441	52	243	132	1,159	0	5		
09-08 Holy Trinity Anglican Church Riverbend	198	466	69	256	159	1,148	1	18		
09-09 Nellie Carlson School	248	472	48	193	187	1,148	0	6		
09-10 St. John XXIII School	243	584	84	270	207	1,388	0	19		
09-11 Dr. Margaret-Ann Armour School	252	444	71	222	200	1,189	0	17		
09-12 Chappelle Gardens Residents Association	149	352	98	221	177	997	0	21		
09-13 Ellerslie Rugby Park	183	251	80	207	170	891	3	16		
09-14 Johnny Bright School	272	600	172	439	315	1,798	1	31		
Ward 9 City Wide Hospital Vote	2	4	0	3	7	16	0	3		
Ward 9 Post Secondary Advance Vote	7	10	1	10	10	38	0	2		

EDMONTON

2017

elections



2017 Official Election Results (By Voting Station)

Election Day: October 16th, 2017

#### Councillor - Ward 09

Voting Station Ward 9 City Wide Special Ballots	Rob AGOSTINIS	Tim CARTMELL 3	Mark HOPE	Payman PARSEYAN <sup>∞</sup>	PON	 Total Votes Cast 67	Over Votes 0	Under Votes	Eligible Voters	Voter Turn Out
			1			 		۷		
Ward 9 Senior Accommodation Facility Vote	19	64	15	6	13	117	0	19		
Ward 9 Ward Base Advance Vote	908	1,841	143	533	784	4,209	3	54		
Ward Total	4,763	9,160	1,057	3,340	3,480	21,800	8	332	53,435	41.43%
	21.85%	42.02%	4.85%	15.32%	15.96%					

EDMONTON

21,800

332

8

53,435 41.43%

Race Total	4763	9160	1057	3340	3480
	21.85%	42.02%	4.85%	15.32%	15.96%

Notes:

Printed: Wednesday, October 18, 2017

2017 Official Election Results (By Voting Station)

Election Day: October 16th, 2017

### Councillor - Ward 10

Voting Station	Vieri BERRETTI	Samantha HEES	Sim SENOL S	Michael WALTERS	Glenda K. WILLIAMS	Total Votes Cast	Over Votes	Under Votes	Eligible Voters	Voter Turn Out
10-01 Grandview Heights Community Centre	400	16	49	366	5	836	0	11		
10-02 Malmo School	292	81	63	778	16	 1,230	0	24		
10-03 Parkallen School	225	38	82	413	10	 768	0	23		
10-04 Allendale School	128	43	49	303	35	 558	2	12		
10-05 Mount Pleasant School	279	37	84	402	38	 840	0	21		
10-06 L.Y. Cairns School	99	54	38	253	26	 470	1	11		
10-07 Vernon Barford School	584	11	22	370	10	 997	0	7		
10-08 St. Boniface School	137	31	30	463	19	 680	1	11		
10-09 St. Stanislaus School	316	34	46	877	19	 1,292	0	21		
10-10 Duggan Community League	235	46	78	979	46	 1,384	0	25		
10-11 Sweet Grass School	166	21	51	378	14	 630	0	12		
10-12 St. Teresa School	251	47	74	581	35	 988	0	12		
10-13 Southside Pentecostal Assembly	235	64	85	995	69	 1,448	0	26		
10-14 Yellowbird East Community League	373	72	116	1,076	62	 1,699	0	36		
10-15 George P. Nicholson School	561	46	75	943	46	 1,671	2	27		
10-16 Ellerslie Road Baptist Church	242	62	45	697	62	 1,108	0	24		
10-17 Monsignor Fee Otterson School	233	43	45	527	36	 884	0	31		



### Office of the City Clerk

2017 Official Election Results (By Voting Station)

Election Day: October 16th, 2017

### Councillor - Ward 10

Voting Station	Vieri BERRETTI	Samantha HEES	Sim SENOL	Michael WALTERS	Glenda K. WILLIAMS	Total Votes Cast	Over Votes	Under Votes	Eligible Voters	Voter Turn Out
Ward 10 City Wide Hospital Vote	3	3		17	1	 24	1	7		
Ward 10 Post Secondary Advance Vote	7	9	4	35	1	56	0	3		
Ward 10 City Wide Special Ballots	17	5	6	38	0	66	0	2		
Ward 10 Senior Accommodation Facility Vote	17	15	13	124	37	206	0	37		
Ward 10 Ward Base Advance Vote	482	77	99	1,063	55	1,776	0	33		
Ward Total	5,282	855	1,154	11,678	642	 19,611	7	416	53,535	37.42%
L	26.93%	4.36%	5.88%	59.55%	3.27%					

Race Total	5282	855	1154	11678	642
	26.93%	4.36%	5.88%	59.55%	3.27%

_					
	19,611	7	416	53,535	37.42%

Notes:





2017 Official Election Results (By Voting Station)

Election Day: October 16th, 2017

## Councillor - Ward 11

Voting Station	Rob AROMIN	Brandy BURDENIUK	Chris CHRISTIANSON	Mike NICKEL	Troy PAVLEK	Keren TANG	Vo	otal otes Cast	Over Votes	Under Votes	Eligible Voters	Voter Turn Out
11-01 Ecole Joseph Moreau	10	204	22	417	92	395	1	1,140	1	18		
11-02 Donnan School	6	89	20	405	43	428		991	0	23		
11-03 Hazeldean School	12	245	19	458	95	279	1	1,108	3	15		
11-04 Avonmore School	8	64	18	421	30	310		851	0	16		
11-05 Twin Parks Community Hall	7	19	22	198	5	105		356	0	9		
11-06 Edith Rogers School	20	77	38	628	38	240	1	1,041	0	21		
11-07 Lee Ridge School	13	52	44	494	28	226		857	0	10		
11-08 Greenview School	11	42	23	478	22	127		703	0	13		
11-09 Jackson Heights School	15	36	26	484	21	295		877	0	17		
11-10 Hillview School	3	46	71	403	12	176		711	0	11		
11-11 St. Kateri School	20	46	47	618	33	366	1	1,130	1	18		
11-12 Kameyosek School	13	37	36	384	16	178		664	1	11		
11-13 Meyonohk School	20	42	31	378	12	94		577	1	5		
11-14 Churchill Manor Retirement Residence	7	26	43	263	9	72		420	0	18		
11-15 Dan Knott School	22	78	44	897	30	210		1,281	0	18		
11-16 Ekota School	11	27	14	355	4	90		501	1	0		
11-17 St. Richard School	19	59	38	623	24	291		1,054	0	18		
Ward 11 City Wide Hospital Vote	0	3	6	12	0	3		24	0	0		

Office of the City Clerk



2017 Official Election Results (By Voting Station)

Election Day: October 16th, 2017

#### Councillor - Ward 11

Voting Station	Rob AROMIN	Brandy BURDENIUK	Chris CHRISTIANSON	Mike NICKEL	Troy PAVLEK	Keren TANG	Total Votes Cast	Over Votes	Under Votes	Eligible Voters	Voter Turn Out
Ward 11 Post Secondary Advance Vote	1	6	1	5	5	8	26	0	2		
Ward 11 City Wide Special Ballots	0	1	1	18	4	12	 36	0	0		
Ward 11 Senior Accommodation Facility Vote	3	11	26	81	3	8	132	0	16		
Ward 11 Ward Base Advance Vote	22	126	94	1,128	41	448	 1,859	1	26		
Ward Total	243	1,336	684	9,148	567	4,361	 16,339	9	285	47,539	34.99%
	1.49%	8.18%	4.19%	55.99%	3.47%	26.69%					

EDMONTON

Race Total	243	1336	684	9148	567	4361
	1.49%	8.18%	4.19%	55.99%	3.47%	26.69%

	16,339	9	285	47,539	34.99%
--	--------	---	-----	--------	--------

Notes:

2017 Official Election Results (By Voting Station)

Election Day: October 16th, 2017

#### Councillor - Ward 12

Voting Station	Moe BANGA	Nigel LOGAN	Mike RUSSNAK	Jo-Anne WRIGHT	Walter YOUB	Total Votes Cast	Over Votes	Under Votes	Eligible Voters	Voter Turn Out
12-01 Velma E. Baker School	426	109	138	329	89	1,091	1	18		
12-02 Father Michael Troy School	623	124	126	327	76	1,276	1	24		
12-03 A. Blair McPherson School	326	68	69	131	85	679	0	17		
12-04 Minchau School	183	42	102	187	44	558	0	4		
12-05 Kate Chegwin School	381	114	131	274	55	955	0	18		
12-06 Sunrise Community Church	391	110	76	211	72	860	0	12		
12-07 T. D. Baker School	181	74	76	101	23	455	0	8		
12-08 Daly Grove School	206	56	68	160	39	529	0	3		
12-09 Crawford Plains School	284	95	148	202	52	781	0	7		
12-10 Ellerslie Primary School	237	105	84	129	25	580	0	12		
12-11 Grace Point Church of God	275	71	101	160	46	653	0	6		
12-12 Father Michael Mireau School	577	136	199	226	112	1,250	0	19		
12-13 Michael Strembitsky School	379	99	156	202	85	921	0	21		
12-14 Corpus Christi School	458	142	80	196	49	925	1	13		
12-15 Meadowlands Baptist Church	386	92	50	115	39	682	0	5		
Ward 12 City Wide Hospital Vote	5	2	1	9	0	17	0	1		
Ward 12 Post Secondary Advance Vote	15	1	3	6	4	29	0	0		
Ward 12 City Wide Special Ballots	7	1	6	4	0	 18	0	0		

EDMONTON

2017

elections



2017 Official Election Results (By Voting Station)

Election Day: October 16th, 2017

#### Councillor - Ward 12

Voting Station	Moe BANGA	Nigel LOGAN	Mike RUSSNAK	Jo-Anne WRIGHT	Walter YOUB	
Ward 12 Senior Accommodation Facility Vote	14	10	4	18	2	
Ward 12 Ward Base Advance Vote	1,282	194	180	391	105	[
Ward Total	6,636	1,645	1,798	3,378	1,002	[
	45.9%	11.38%	12.44%	23.36%	6.93%	

Race Total	6636	1645	1798	3378	1002
	45.9%	11.38%	12.44%	23.36%	6.93%

Notes:



# Office of the City Clerk

Total Votes Cast	Over Votes	Under Votes	Eligible Voters	Voter Turn Out
48	0	26		
 2,152	0	27		
 14,459	3	241	55,112	26.68%
			1	

|--|



Hall

2017 Official Election Results (By Voting Station)

**Catholic School Board Trustee - Ward 71** 

Election Day: October 16th, 2017



#### Office of the City Clerk

Voter

Turn

Out

6.56%

3rd Floor, City Hall 1 Sir Winston Churchill Square NW Edmonton, Alberta T5J 2R7 Ph: (780) 496-8008 Fax: (780) 498-7058

#### Mara Terry Jan HARRIS SUCHY Total Eligible Votes Over Under Voting Station Votes Votes Cast Voters 01-01 Westview Village Community 123 63 186 0 16 01-02 Our Lady Of Peace School 99 68 167 0 8 128 90 218 01-03 Britannia School 0 18 01-07 St. Thomas More School 218 94 312 31 Ward 1 City Wide Hospital Vote 2 3 0 1 Ward 1 Post Secondary Advance Vote 0 0 0 0 1 Ward 1 City Wide Special Ballots 0 0 0 ſ 1 Ward 1 Senior Accommodation 7 7 0 0 0 Facility Vote Ward 1 Ward Base Advance Vote 67 104 37 0 11 Ward Total 644 353 997 86 16,518 64.59% 35.41%

02-01 Elizabeth Finch School	287	137	424	0	22
02-02 Gateway Alliance Church	313	138	451	0	27
02-03 Katherine Therrien School	210	73	283	0	9
02-04 St. Timothy School	154	72	226	; O	12
02-06 St. Mark School	158	87	245	; 0	26
02-07 Athlone School	164	34	198	; 0	11



Election Day: October 16th, 2017

## **Catholic School Board Trustee - Ward 71**

Voting Station	Terry HARRIS	Mara Jan SUCHY	Total Votes Cast	Over Votes	Under Votes	Eligible Voters	Voter Turn Out
02-08 St. Angela School	171	49	220	0	19		
02-09 Kensington School	171	58	229	0	20		
02-11 Calder Community League	114	44	158	0	14		
02-13 Prince Charles School	126	59	185	0	14		
02-14 Westwood Community League	104	41	145	0	5		
02-15 Inglewood School	155	68	223	0	18		
Ward 2 City Wide Hospital Vote	6	3	9	0	3		
Ward 2 Post Secondary Advance Vote	5	4	9	0	0		
Ward 2 City Wide Special Ballots	10	2	12	0	0		
Ward 2 Senior Accommodation Facility Vote	85	41	126	0	19		
Ward 2 Ward Base Advance Vote	173	83	256	0	25		
Ward Total	2,406	993	3,399	0	244	45,575	7.99%
	70.79%	29.21%					
03-06 St. Lucy School	271	121	392	0	29		

ONTON

332

1

3

19

0

0

0

0

0

ED)

3rd Floor, City Hall 1 Sir Winston Churchill Square NW Edmonton, Alberta T5J 2R7 Ph: (780) 496-8008 Fax: (780) 498-7058

Ward 3 Post Secondary Advance Vote

209

1

2

123

0

03-14 St. Charles Catholic Church

Ward 3 City Wide Hospital Vote



**Catholic School Board Trustee - Ward 71** 

Election Day: October 16th, 2017



#### Office of the City Clerk

3rd Floor, City Hall 1 Sir Winston Churchill Square NW Edmonton, Alberta T5J 2R7 Ph: (780) 496-8008 Fax: (780) 498-7058

#### Mara Terry Jan HARRIS SUCHY Total Eligible Votes Over Under **Voting Station** Cast Votes Votes Voters Ward 3 City Wide Special Ballots 0 ſ 0 0 0 Ward 3 Senior Accommodation 0 0 ſ 0 0 Facility Vote 35 97 Ward 3 Ward Base Advance Vote 62 0 8 56 545 825 280 0 Ward Total 66.06% 33.94% 06-01 Grovenor School 72 138 210 36 Ward 6 City Wide Hospital Vote 0 0 0 0 0 Ward 6 Post Secondary Advance Vote 0 1 0 0 Ward 6 City Wide Special Ballots 0 0 0 ſ 0 Ward 6 Senior Accommodation 7 9 Ω Δ Facility Vote 2 6 Ward 6 Ward Base Advance Vote 0 2 2 Ward Total 147 79 226 42 65.04% 34.96% 3742 1705 Race Total

31.3%

68.7%

<b>5,447 2 428</b> 73,822 7.969
---------------------------------

Voter

Turn

Out

8,537 10.32%

3,192

8.43%



Election Day: October 16th, 2017



Notes:







Election Day: October 16th, 2017



#### Office of the City Clerk

3rd Floor, City Hall 1 Sir Winston Churchill Square NW Edmonton, Alberta T5J 2R7 Ph: (780) 496-8008 Fax: (780) 498-7058

# Catholic School Board Trustee - Ward 72

Voting Station	Mina ANGOTTI	Rudy ARCILLA	Sandra PALAZZO	Dan POSA	Total Votes Cast	Over Votes	Under Votes	Eligible Voters	Voter Turn Out
02-05 Major-General Griesbach School	26	22	121	54	223	0	8		
02-10 Scott Robertson School	12	9	76	15	112	0	8		
02-12 Lauderdale School	13	20	66	21	120	0	18		
Ward 2 City Wide Hospital Vote	0	0	0	0	0	0	0		
Ward 2 Post Secondary Advance Vote	0	0	0	0	0	0	0		
Ward 2 City Wide Special Ballots	0	0	1	0	1	0	0		
Ward 2 Senior Accommodation Facility Vote	12	9	29	11	61	0	7		
Ward 2 Ward Base Advance Vote	7	4	24	10	45	0	5		
Ward Total	70	64	317	111	562	0	46	7,829	7.77%
	12.46%	11.39%	56.41%	19.75%					

03-01 St. Charles Catholic Church	50	49	321	114	534	0	30
03-02 Baturyn School	31	28	214	81	354	0	16
03-03 Lago Lindo School	28	21	201	110	360	0	15
03-04 Bishop Greschuk School	43	50	218	146	457	1	24
03-05 St. John Bosco School	75	40	429	151	695	0	22
03-07 Mary Butterworth School	24	28	182	46	280	0	8
03-08 Bishop Savaryn School	40	32	302	67	441	1	18




Election Day: October 16th, 2017

#### Catholic School Board Trustee - Ward 72

Voting Station 03-09 North Edmonton Christian	Mina ANGOTTI 17	Rudy ARCILLA 12	Sandra PALAZZO 19	Dan POSA 29	Total Votes Cast 177	Over Votes 0	Under Votes 8	Eligible Voters	Voter Turn Out
Fellowship 03-10 Florence Hallock School	62	28	169	51	 310	0	1		
03-11 John Barnett School	30			30	 258	-			
03-12 Evansdale School	26			50	 315		10		
Ward 3 City Wide Hospital Vote	3			1	 7	0			
Ward 3 Post Secondary Advance Vote	0		4	4	 9				
Ward 3 City Wide Special Ballots	0			1	 4	0	_		
Ward 3 Senior Accommodation Facility Vote	2	0	6	1	 9	0	1		
Ward 3 Ward Base Advance Vote	70	49	396	114	629	0	27		
Ward Total	501	381	2,961	996	4,839	3	190	36,938	13.62%
	10.35%	7.87%	61.19%	20.58%					
04.04 Kingson Lawlon Draw 1, 475			400	50	070				
04-01 Kingsway Legion Branch 175	29			53	 278				
04-03 Edmonton Christian Northeast School	61	45	322	98	526	0	30		
04-04 Dr. Donald Massey School	36	26	216	59	337	0	20		
Ward 4 City Wide Hospital Vote	0	0	0	0	0	0	0		
Ward 4 Post Secondary Advance Vote	1	0	1	0	2	0	0		

EDMONTON



Election Day: October 16th, 2017



#### Office of the City Clerk

3rd Floor, City Hall 1 Sir Winston Churchill Square NW Edmonton, Alberta T5J 2R7 Ph: (780) 496-8008 Fax: (780) 498-7058

#### Catholic School Board Trustee - Ward 72

Voting Station	Mina ANGOTTI	Rudy ARCILLA	Sandra PALAZZO	Dan POSA	Total Votes Cast	Over Votes	Under Votes	Eligible Voters	Voter Turn Out
Ward 4 City Wide Special Ballots	0	0	2	0	2	0	0		
Ward 4 Senior Accommodation Facility Vote	0	0	0	0	0	0	0		
Ward 4 Ward Base Advance Vote	22	34	115	35	206	0	21		
Ward Total	149	139	818	245	1,351	0	85	15,432	9.31%
	11.03%	10.29%	60.55%	18.13%					
								1	
07-01 Northmount School	42	14	173	46	275	3	9		
07-03 Glengarry School	19	7	123	22	171	0	20		
07-05 Killarney Community League	24	15	86	32	157	0	7		

Ward 7 City Wide Hospital Vote

Ward 7 City Wide Special Ballots

Ward 7 Senior Accommodation

Facility Vote

Ward 7 Post Secondary Advance Vote



Election Day: October 16th, 2017

#### Catholic School Board Trustee - Ward 72

10.96%

8.45%

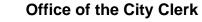
60.75% 19.85%


Voting Station	Mina ANGOTTI	Rudy ARCILLA	Sandra PALAZZO	Dan POSA	Total Votes Cast	Over Votes	Under Votes	Eligible Voters	Voter Turn Out
Ward 7 Ward Base Advance Vote	7	5	25	18	55	0	3		
Ward Total	92	42	407	119	660	3	40	7,326	9.6%
	13.94%	6.36%	61.67%	18.03%				•	
Race Total	812	626	4503	1471	7,412	6	361	67,525	11.52%

ED

ONTON

Notes:





**Catholic School Board Trustee - Ward 73** 

Election Day: October 16th, 2017



#### Office of the City Clerk

Voter

Turn

Out

8.66%

Eligible


Voters

3.970

3rd Floor, City Hall 1 Sir Winston Churchill Square NW Edmonton, Alberta T5J 2R7 Ph: (780) 496-8008 Fax: (780) 498-7058

#### Bernadette Carla SMILEY Peter IAHTAIL Jeff Total DAVIS LEE Votes Over Under Voting Station Cast Votes Votes 03-13 J.A. Fife School Ward 3 City Wide Hospital Vote Ward 3 Post Secondary Advance Vote Ward 3 City Wide Special Ballots Ward 3 Senior Accommodation Facility Vote Ward 3 Ward Base Advance Vote Ward Total 29.3% 8.28% 14.65% 47.77% 04-02 Evergreen Community Centre 04-05 McLeod Community League 04-06 North Edmonton Alliance Church 04-07 York School 04-08 St. Bonaventure School 04-09 Kirkness School

04-10 Fraser School 04-11 Bannerman School 04-12 Belvedere Community League 



**Catholic School Board Trustee - Ward 73** 

Election Day: October 16th, 2017



#### Office of the City Clerk

Voter

Turn

Out

8.58%

3rd Floor, City Hall 1 Sir Winston Churchill Square NW Edmonton, Alberta T5J 2R7 Ph: (780) 496-8008 Fax: (780) 498-7058

#### Bernadette Carla SMILEY Peter IAHTAIL Jeff Total DAVIS Eligible LEE Votes Over Under Voting Station Cast Votes Votes Voters 04-13 Homesteader School 04-14 Belmont School 04-15 Anne Fitzgerald School 04-16 Overlanders School Δ Ward 4 City Wide Hospital Vote Ward 4 Post Secondary Advance Vote Δ Ward 4 City Wide Special Ballots Ward 4 Senior Accommodation Facility Vote Ward 4 Ward Base Advance Vote 1,520 3,128 Ward Total 39,108 7.51% 13.94% 48.59% 29.96% 07-02 Londonderry Community League 07-04 St. Vladimir School

07-06 Princeton School

07-07 St. Gerard School

07-08 Montrose School

07-09 St. Leo School



Election Day: October 16th, 2017



#### Office of the City Clerk

3rd Floor, City Hall 1 Sir Winston Churchill Square NW Edmonton, Alberta T5J 2R7 Ph: (780) 496-8008 Fax: (780) 498-7058

# Catholic School Board Trustee - Ward 73

Voting Station	Peter DAVIS	Bernadette IAHTAIL	Jeff LEE	Carla SMILEY	Total Votes Cast	Over Votes	Under Votes	Eligible Voters	Voter Turn Out
07-10 St. Bernadette School	83	30	35	160	308	0	19		
07-11 Delton School	40	16	22	68	146	0	14		
07-12 Parkdale Cromdale Community League	26	3	20	36	85	0	11		
07-13 Virginia Park School	24	7	11	21	63	0	4		
07-14 Mount Royal School	51	15	20	78	164	0	24		
07-15 Beverly Heights Community League	43	12	18	95	168	0	16		
07-16 Ivor Dent School	25	7	13	70	115	0	8		
Ward 7 City Wide Hospital Vote	1	0	1	3	5	0	2		
Ward 7 Post Secondary Advance Vote	1	0	0	3	4	0	0		
Ward 7 City Wide Special Ballots	1	0	1	2	4	0	0		
Ward 7 Senior Accommodation Facility Vote	17	4	9	15	45	0	12		
Ward 7 Ward Base Advance Vote	51	15	27	95	188	0	13		
Ward Total	734	193	343	1,176	2,446	1	222	38,730	6.89%
	30.01%	7.89%	14.02%	48.08%					
Race Total	1763	454	825	2846	5,888	1	480	81,808	7.79%

29.94%

7.71% 14.01% 48.34%



Election Day: October 16th, 2017

**Catholic School Board Trustee - Ward 73** 

Notes:







**Catholic School Board Trustee - Ward 74** 

Election Day: October 16th, 2017



#### Office of the City Clerk

3rd Floor, City Hall 1 Sir Winston Churchill Square NW Edmonton, Alberta T5J 2R7 Ph: (780) 496-8008 Fax: (780) 498-7058

#### Gabrielle JOHNSON Debbie ENGEL Voter Total Eligible Votes Over Under Turn Voting Station Cast Votes Votes Voters Out 01-04 Winterburn School 207 96 303 0 7 01-05 LaPerle School 66 149 215 0 11 55 01-06 Beulah Alliance Church 141 196 0 18 152 256 408 22 01-09 West Meadows Baptist Church 0 126 76 202 01-10 Belmead School 18 0 01-11 Aldergrove School 138 91 229 0 10 38 129 01-12 Annunciation School 91 0 5 01-13 Meadowlark School 108 65 173 0 8 75 49 124 01-14 Ecole Notre-Dame 0 13 Ward 1 City Wide Hospital Vote 0 0 0 ſ 4 Ward 1 Post Secondary Advance Vote 3 3 0 0 Ward 1 City Wide Special Ballots 5 9 0 3 23 Ward 1 Senior Accommodation 10 33 0 7 Facility Vote Ward 1 Ward Base Advance Vote 281 396 115 26 0 1,603 152 30,901 Ward Total 817 2,420 0 8.32% 66.24% 33.76% 05-01 Thorncliffe School 55 48 103 0



**Catholic School Board Trustee - Ward 74** 

Election Day: October 16th, 2017



#### Office of the City Clerk

Voter

Turn

Out

3rd Floor, City Hall 1 Sir Winston Churchill Square NW Edmonton, Alberta T5J 2R7 Ph: (780) 496-8008 Fax: (780) 498-7058

#### Gabrielle JOHNSON Debbie ENGEL Total Eligible Votes Over Under Voting Station Cast Votes Votes Voters 05-02 Elmwood School 05-03 Lynnwood School 05-05 West Edmonton Christian Assembly 05-06 Lymburn School 05-07 Blessed Oscar Romero School 05-08 Westridge-Wolf Willow Community League 05-09 Patricia Heights School 05-10 Ormsby School 05-11 Sister Annata Brockman School 05-12 Bessie Nichols School 05-13 Michael A. Kostek School 05-14 S. Bruce Smith School Ward 5 City Wide Hospital Vote Ward 5 Post Secondary Advance Vote Ward 5 City Wide Special Ballots Ward 5 Senior Accommodation Facility Vote



Election Day: October 16th, 2017



#### Office of the City Clerk

3rd Floor, City Hall 1 Sir Winston Churchill Square NW Edmonton, Alberta T5J 2R7 Ph: (780) 496-8008 Fax: (780) 498-7058

#### **Catholic School Board Trustee - Ward 74**

63.71% 36.29%

Voting Station	Debbie ENGEL	Gabrielle JOHNSON	Total Votes Cast	Over Votes	Under Votes	Eligible Voters	Voter Turn Out
Ward 5 Ward Base Advance Vote	353	224	577	0	31		
Ward Total	2,682	1,624	4,306	3	230	47,285	9.6%
	62.29%	37.71%					
Race Total	4285	2441	6,726	3	382	78,186	9.09%

Notes:



Election Day: October 16th, 2017

## **Catholic School Board Trustee - Ward 75**

Voting Station	Glen ARGAN	Michael BROWN	Alene MUTALA	Total Votes Cast	Over Votes	Under Votes	Eligible Voters	Voter Turn Out
01-08 Crestwood School	63	52	86	201	0	26		
01-15 Parkview School	87	80	100	267	0	27	]	
Ward 1 City Wide Hospital Vote	0	0	0	0	0	0		
Ward 1 Post Secondary Advance Vote	0	1	1	2	0	0	]	
Ward 1 City Wide Special Ballots	3	0	1	4	0	0		
Ward 1 Senior Accommodation Facility Vote	0	0	0	0	0	0	1	
Ward 1 Ward Base Advance Vote	12	23	28	63	0	10		
Ward Total	165	156	216	537	0	63	4,103	14.62%
	30.73%	29.05%	40.22%			•		
05-04 Laurier Heights School	56	55	82	193	0	30	]	
Ward 5 City Wide Hospital Vote	0	0	0	0	0	0	]	
Ward 5 Post Secondary Advance Vote	0	0	1	1	0	0	]	
Ward 5 City Wide Special Ballots	0	0	2	2	0	0	]	
Ward 5 Senior Accommodation	3	10	4	17	0	5	]	

MONTON

ED.

3rd Floor, City Hall 1 Sir Winston Churchill Square NW Edmonton, Alberta T5J 2R7 Ph: (780) 496-8008 Fax: (780) 498-7058

Facility Vote



Election Day: October 16th, 2017



#### Office of the City Clerk

3rd Floor, City Hall 1 Sir Winston Churchill Square NW Edmonton, Alberta T5J 2R7 Ph: (780) 496-8008 Fax: (780) 498-7058

# Catholic School Board Trustee - Ward 75

Voting Station	Glen ARGAN	Michael BROWN	Alene MUTALA	V	Total Votes Cast	Over Votes	Under Votes	Eligible Voters	Voter Turn Out
Ward 5 Ward Base Advance Vote	4	3	7		14	0	2		
Ward Total	63	68	96		227	0	37	2,259	11.69%
	27.75%	29.96%	42.29%						
06-02 North Glenora Community League	28	31	57		116	0	12		
06-03 Westglen School	28	66	46		140	0	13		
06-04 St. Catherine School	35	52	47		134	0	20		
06-05 St. John's Cultural Centre	17	38	16		71	0	10		
06-06 Boys & Girls Clubs Of Canada	30	41	45		116	0	14		
06-07 St. Vincent School	44	81	131		256	0	20		
06-08 Robertson-Wesley United Church	16	30	41		87	0	18		
06-09 Kiwanis Place	21	35	27		83	0	23		
06-10 Hellenic-Canadian Community Culture Centre	33	27	36		96	0	9		
06-11 First Baptist Church	19	37	48		104	0	16		
06-12 St. Teresa of Calcutta School	19	43	44		106	2	12		
06-13 Oliver School	49	83	66		198	0	46		
06-14 Grace Lutheran Church	49	49	47		145	1	14		



Election Day: October 16th, 2017

## **Catholic School Board Trustee - Ward 75**

Voting Station	Glen ARGAN	Michael BROWN	Alene MUTALA	Total Votes Cast	Over Votes	Under Votes	Eligible Voters	Voter Turn Out
06-15 First Church Of Christ Scientist	20	25	22	67	0	16		
06-16 Riverdale School	19	30	40	89	0	7		
06-17 Grandin School	47	42	58	147	1	23		
06-18 Rossdale Community League	21	37	43	101	0	15		
Ward 6 City Wide Hospital Vote	6	9	5	20	0	5		
Ward 6 Post Secondary Advance Vote	0	1	2	3	0	0		
Ward 6 City Wide Special Ballots	2	4	5	11	0	20		
Ward 6 Senior Accommodation Facility Vote	27	37	37	101	0	21		
Ward 6 Ward Base Advance Vote	73	92	96	261	0	33		
Ward Total	603	890	959	2,452	4	367	50,201	5.62%
	24.59%	36.3%	39.11%					
						-		
08-01 St. Gabriel School	75	76	89	240	1	15		
08-02 Forest Heights School	96	71	84	251	0	15		
08-03 Argyll Centre	31	24	22	 77	1	12		
08-04 Hardisty School	45	31	40	 116	0	16		
08-05 Gold Bar School	45	53	48	146	0	18		
08-06 Ecole Publique Gabrielle-Roy	67	45	59	 171	1	18		

30





Election Day: October 16th, 2017

## **Catholic School Board Trustee - Ward 75**

Voting Station	Glen ARGAN	Michael BROWN	Alene MUTALA	Total Votes Cast	Over Votes	Under Votes	Eligible Voters	Vote Turn Out
08-07 Holyrood School	71	23	50	14				
08-08 Clara Tyner School	200		135	40		_0		
08-09 Windsor Park School	16	12	18	4		J		
08-10 Garneau School	20	26	20	6	_	-		
08-11 Strathcona Baptist Church	19		-	4		12		
08-12 King Edward School	25	27	19	7	0	8		
08-13 Edmonton Moravian Church	27	21	29	7	7 0	13		
08-14 Ecole Maurice Lavallee	124	73	93	29	0 0	42		
08-15 Waverley School	82	68	66	210	<b>6</b> 0	22		
08-16 McKernan Baptist Church	25	25	46	90	<b>6</b> 0	15		
08-17 City Arts Centre	15	17	21	5	<b>3</b> 0	8		
08-18 Our Lady Of Mount Carmel School	38	41	37	110	<b>6</b> 0	18		
Ward 8 City Wide Hospital Vote	5	2	1		<b>3</b> 0	3		
Ward 8 Post Secondary Advance Vote	0	0	2		2 0	1		
Ward 8 City Wide Special Ballots	9	0	4	1:	<b>3</b> 0	2		
Ward 8 Senior Accommodation Facility Vote	27	21	17	6	5 0	11		

EDMONTON

2017



Election Day: October 16th, 2017



#### Office of the City Clerk

3rd Floor, City Hall 1 Sir Winston Churchill Square NW Edmonton, Alberta T5J 2R7 Ph: (780) 496-8008 Fax: (780) 498-7058

#### **Catholic School Board Trustee - Ward 75**

Voting Station	Glen ARGAN	Michael BROWN	Alene MUTALA	Tota Vote Cas	s st	Over Votes	Under Votes	Eligible Voters	Voter Turn Out
Ward 8 Ward Base Advance Vote	51	45	57		53	0	9		
Ward Total	1,113	780	975	2,	868	3	315	51,039	6.24%
	38.81%	27.2%							
10-01 Grandview Heights Community Centre	24	24	33		81	0	17		
10-02 Malmo School	66	54	47		67	0	30		
10-03 Parkallen School	31	17	21		69	0	12		
10-04 Allendale School	25	39	34		98	0	11		
10-05 Mount Pleasant School	28	50	37		15	0	12		
10-06 L.Y. Cairns School	18	26	21		65	0	7		
Ward 10 City Wide Hospital Vote	0	0	2		2	0	0		
Ward 10 Post Secondary Advance Vote	1	0	1		2	0	0		
Ward 10 City Wide Special Ballots	3	0	0		3	0	0		
Ward 10 Senior Accommodation Facility Vote	6	8	5		19	0	4		



Election Day: October 16th, 2017



#### Office of the City Clerk

3rd Floor, City Hall 1 Sir Winston Churchill Square NW Edmonton, Alberta T5J 2R7 Ph: (780) 496-8008 Fax: (780) 498-7058

## Catholic School Board Trustee - Ward 75

Voting Station	Glen ARGAN	Michael BROWN	Alene MUTALA	N	Total Votes Cast	Over Votes	Under Votes	Eligible Voters	Voter Turn Out
Ward 10 Ward Base Advance Vote	8	19	14		41	0	6		
Ward Total	210	237	215		662	0	99	14,449	5.27%
	31.72%	35.8%	32.48%	_				-	
11-01 Ecole Joseph Moreau	41	36	69	Γ	146	0	17		
11-02 Donnan School	49	35	51		135	0	15		
11-03 Hazeldean School	47	50	67		164	0	18		
11-04 Avonmore School	51	50	42		143	0	15		
11-05 Twin Parks Community Hall	12	30	17		59	0	4		
Ward 11 City Wide Hospital Vote	1	1	2		4	0	0	1	
Ward 11 Post Secondary Advance Vote	0	0	1		1	0	0		
Ward 11 City Wide Special Ballots	1	2	0		3	0	0		
Ward 11 Senior Accommodation Facility Vote	1	1	1		3	0	1		



Election Day: October 16th, 2017

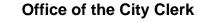
# **Catholic School Board Trustee - Ward 75**

Voting Station	Glen ARGAN	Michael BROWN	Alene MUTALA	Total Votes Cast	Over Votes	Under Votes	Eligible Voters	Voter Turn Out
Ward 11 Ward Base Advance Vote	20	7	11	38	0	6		
Ward Total	223	212	261	696	0	76	12,441	6.21%
	32.04%	30.46%	37.5%			•		
Race Total	2377	2343	2722	7,442	7	957	134,492	6.25%
	31.94%	31.48%	36.58%					

MONTON

ED

Notes:






Election Day: October 16th, 2017

## **Catholic School Board Trustee - Ward 76**

Voting Station	Marilyn BERGSTRA	Lisa TURCHANSKY	Total Votes Cast	Over Votes	Under Votes	Eligible Voters	Voter Turn Out
09-01 Riverbend School	125	222	34	7 0	23		
09-02 Brookside School	40	88	12	<b>8</b> 0	9		
09-03 Earl Buxton School	192	332	52	<b>4</b> 0	20		
09-04 George H. Luck School	148	272	42	<b>o</b> 0	14		
09-05 St. Thomas More Catholic Church	105	181	28	<b>6</b> 0	14		
09-06 Archbishop Joseph MacNeil School	121	166	25	7 0	13		
09-07 Esther Starkman School	118	182	30	<b>0</b> 1	10		
09-08 Holy Trinity Anglican Church Riverbend	145	126	2	1 0	9		
09-09 Nellie Carlson School	98	186	25	4 0	2		
09-10 St. John XXIII School	195	191	31	<b>6</b> 0	20		
09-11 Dr. Margaret-Ann Armour School	145	115	20	<b>0</b> 0	14		
09-12 Chappelle Gardens Residents Association	128	120	24	<b>8</b> 0	8		
09-13 Ellerslie Rugby Park	147	98	24	<b>5</b> 0	12		
09-14 Johnny Bright School	215	190	40	<b>5</b> 0	8		
Ward 9 City Wide Hospital Vote	4	5		<b>9</b> 0	0		
Ward 9 Post Secondary Advance Vote	2	3		<b>5</b> 0	2		

EDMONTON





Election Day: October 16th, 2017

3rd Floor, City Hall 1 Sir Winston Churchill Square NW Edmonton, Alberta T5J 2R7 Ph: (780) 496-8008 Fax: (780) 498-7058

#### **Catholic School Board Trustee - Ward 76**

Voting Station	Marilyn BERGSTRA	Lisa TURCHANSKY		Total Votes Cast	Over Votes	Under Votes	Eligible Voters	Voter Turn Out
Ward 9 City Wide Special Ballots	8	11		19	0	0		
Ward 9 Senior Accommodation Facility Vote	9	11		20	0	8		
Ward 9 Ward Base Advance Vote	456	631		1,087	2	74		
Ward Total	2,401	3,130		5,531	3	260	53,435	10.84%
	43.41%	56.59%						
			F				I	
10-07 Vernon Barford School	60			187	0	4		
10-08 St. Boniface School	79	94		173	1	9		
10-09 St. Stanislaus School	107	135		242	0	5		
10-10 Duggan Community League	156	154		310	0	19		
10-11 Sweet Grass School	62	73		135	0	5		
10-12 St. Teresa School	124	145		269	0	17		
10-13 Southside Pentecostal Assembly	126	185		311	0	13		
10-14 Yellowbird East Community League	148	195		343	0	16		
10-15 George P. Nicholson School	139	175	Γ	314	0	16		
10-16 Ellerslie Road Baptist Church	144	119	T	263	0	8		
10-17 Monsignor Fee Otterson School	116	106		222	0	10		

IONTON

ED



**Catholic School Board Trustee - Ward 76** 

Election Day: October 16th, 2017



#### Office of the City Clerk

3rd Floor, City Hall 1 Sir Winston Churchill Square NW Edmonton, Alberta T5J 2R7 Ph: (780) 496-8008 Fax: (780) 498-7058

#### Lisa Marilyn BERGSTRA TURCHANSKY Total Voter Eligible Turn Votes Over Under **Voting Station** Votes Votes Voters Cast Out Ward 10 City Wide Hospital Vote F 6 0 0 Ward 10 Post Secondary Advance 6 4 0 0 Vote Ward 10 City Wide Special Ballots 10 2 8 3 14 17 10 31 Ward 10 Senior Accommodation Λ Facility Vote 156 372 216 17 Ward 10 Ward Base Advance Vote Ward Total 1,438 152 1,756 3,194 3 39,086 8.57% 45.02% 54.98%

Race Total	3839	4886
	44%	56%

8,725	6	412	92,521	9.88%

Notes:



Election Day: October 16th, 2017

## Catholic School Board Trustee - Ward 77

Voting Station	Kristin HEIMBECKER	Kara PELECH	Laura THIBERT	Tota Vote Cas	over Votes	Under Votes	Eligible Voters	Voter Turn Out
11-06 Edith Rogers School	38	41	100	1	<b>79</b> 0	12		
11-07 Lee Ridge School	40	40	78	1	<b>58</b> 0	13		
11-08 Greenview School	33	32	74	1	<b>39</b> 0	8		
11-09 Jackson Heights School	27	80	120	2	27 0	10		
11-10 Hillview School	25	52	81	1	<b>58</b> 0	14		
11-11 St. Kateri School	39	109	185	3	<b>33</b> 0	14		
11-12 Kameyosek School	24	37	58	1	<b>19</b> 1	8		
11-13 Meyonohk School	26	26	56	1	0 80	10		
11-14 Churchill Manor Retirement Residence	17	43	48	1	0 80	9		
11-15 Dan Knott School	74	85	116	2	<b>75</b> 0	21		
11-16 Ekota School	23	27	60	1	1 <b>0</b> 0	6		
11-17 St. Richard School	52	96	153	3	01 0	20		
Ward 11 City Wide Hospital Vote	0	0	1		1 0	0		
Ward 11 Post Secondary Advance Vote	2	3	0		<b>5</b> 0	0		
Ward 11 City Wide Special Ballots	2	0	3		<b>5</b> 0	0		
Ward 11 Senior Accommodation Facility Vote	6	8	5		<b>19</b> 0	4		

EDMONTON

2017





Election Day: October 16th, 2017

# Office of the City Clerk

3rd Floor, City Hall 1 Sir Winston Churchill Square NW Edmonton, Alberta T5J 2R7 Ph: (780) 496-8008 Fax: (780) 498-7058

# Catholic School Board Trustee - Ward 77

Voting Station	Kristin HEIMBECKER	Kara PELECH	Laura THIBERT	Total Votes Cast	Over Votes	Under Votes	Eligible Voters	Voter Turn Out
Ward 11 Ward Base Advance Vote	69	138	226	433	0	23		
Ward Total	497	817	1,364	2,678	1	172	35,098	8.12%
	18.56%	30.51%	50.93%					
						-		
12-01 Velma E. Baker School	54	75	172	301	0	11		
12-02 Father Michael Troy School	55	85	232	372	1	12		
12-03 A. Blair McPherson School	29	34	64	127	0	15		
12-04 Minchau School	21	36	67	124	0	2		
12-05 Kate Chegwin School	38	55	109	202	0	14		
12-06 Sunrise Community Church	44	62	153	259	0	5		
12-07 T. D. Baker School	22	34	52	108	0	5		
12-08 Daly Grove School	30	32	61	123	0	2		
12-09 Crawford Plains School	41	54	100	195	0	6		
12-10 Ellerslie Primary School	36	29	80	145	0	5		
12-11 Grace Point Church of God	49	42	103	194	0	2		
12-12 Father Michael Mireau School	90	60	204	354	0	23		
12-13 Michael Strembitsky School	61	47	82	190	0	9		

MONTON

219

143

0

0

9

4

ED

12-15 Meadowlands Baptist Church

57

26

48

39

114

78

12-14 Corpus Christi School



Election Day: October 16th, 2017

## Catholic School Board Trustee - Ward 77

Voting Station	Kristin HEIMBECKER	Kara PELECH	Laura THIBERT		Total Votes Cast	Over Votes	Under Votes	Eligible Voters	Voter Turn Out
Ward 12 City Wide Hospital Vote	2	3	1		6	0	0		
Ward 12 Post Secondary Advance Vote	0	2	2		4	0	0		
Ward 12 City Wide Special Ballots	0	0	1		1	0	2		
Ward 12 Senior Accommodation Facility Vote	0	3	5		8	0	5		
Ward 12 Ward Base Advance Vote	66	96	253		415	0	10		
Ward Total	721	836	1,933		3,490	1	141	55,112	6.59%
	20.66%	23.95%	55.39%					1	
Race Total	1218	1653	3297	]	6,168	2	313	90,210	7.19%

Notes:

19.75%

26.8%

53.45%



Page 68 of 97

Office of the City Clerk





EDMONTON elections 2017

2017 Official Election Results (By Voting Station)

Election Day: October 16th, 2017

## Public School Board Trustee - Ward A

Voting Station	Ahmed Knowmadic ALI	Perry CHAHAL	Thomas DEAK	James GAULT	Cheryl JOHNER	George Chung Yan LAM	Joseph LURI		Total Votes Cast	Over Votes	Under Votes	Eligible Voters	Voter Turn Out
02-01 Elizabeth Finch School	303	61	72	79	319	48	63		945	0	50		
02-02 Gateway Alliance Church	245	60	51	79	258	69	72		834	1	64		
02-03 Katherine Therrien School	167	26	39	40	184	24	39		519	0	30		
02-04 St. Timothy School	108	9	27	19	100	22	13		298	0	36		
02-05 Major-General Griesbach School	164	103	26	54	178	42	31		598	0	31		
02-07 Athlone School	66	30	20	41	142	27	37		363	0	37		
02-08 St. Angela School	75	16	23	48	133	18	30		343	1	19		
02-09 Kensington School	91	51	52	49	182	21	43		489	0	60		
02-10 Scott Robertson School	99	57	17	31	140	18	25		387	0	46		
02-11 Calder Community League	77	37	27	30	131	16	20		338	0	39		
02-12 Lauderdale School	112	23	15	31	94	15	24		314	0	24		
Ward 2 City Wide Hospital Vote	3	2	1	1	2	0	0		9	0	1		
Ward 2 Post Secondary Advance Vote	2	1	2	1	3	2	2		13	0	2		
Ward 2 City Wide Special Ballots	0	0	1	2	10	2	0		15	0	3		
Ward 2 Senior Accommodation Facility Vote	13	24	30	28	120	23	10		248	0	90		

#### Office of the City Clerk



Election Day: October 16th, 2017

## Public School Board Trustee - Ward A

Voting Station	Ahmed Knowmadic ALI	Perry CHAHAL	Thomas DEAK	James GAULT	Cheryl JOHNER	George Chung Yan LAM	Joseph LURI	Total Votes Cast	Over Votes	Under Votes	Eligible Voters	Voter Turn Out
Ward 2 Ward Base Advance Vote	216	32	40	47	269	35	51	 690	1	62		
Ward Total	1,741	532	443	580	2,265	382	460	 6,403	3	594	38,315	18.27%
	27.19%	8.31%	6.92%	9.06%	35.37%	5.97%	7.18%					
03-01 St. Charles Catholic Church	100	58	31	44	234	40	27	534	0	48		
03-02 Baturyn School	176	33	52	49	274	27	28	639	0	45		
03-03 Lago Lindo School	62	18	29	49	287	25	47	517	0	33		
03-06 St. Lucy School	170	31	76	60	251	40	51	679	1	51		
03-07 Mary Butterworth School	128	23	34	32	166	21	16	420	0	18		
03-08 Bishop Savaryn School	153	34	51	42	236	36	26	578	0	59		
03-09 North Edmonton Christian Fellowship	50	21	22	23	100	25	24	265	1	9		
03-10 Florence Hallock School	68	37	15	15	135	35	30	335	0	17		
03-12 Evansdale School	126	30	32	29	203	19	22	461	0	30		
03-14 St. Charles Catholic Church	81	25	61	46	164	30	27	 434	0	30		
Ward 3 City Wide Hospital Vote	0	0	2	1	3	0	1	7	0	2		
Ward 3 Post Secondary Advance Vote	4	1	1	0	4	0	0	 10	0	0		
Ward 3 City Wide Special Ballots	0	1	0	0	3	1	3	 8	0	4		
Ward 3 Senior Accommodation Facility Vote	1	0	2	1	3	1	1	9	0	7		

#### Office of the City Clerk





Election Day: October 16th, 2017

## Public School Board Trustee - Ward A


Voting Station	Ahmed Knowmadic ALI	Perry CHAHAL	Thomas DEAK	James GAULT	Cheryl JOHNER	George Chung Yan LAM	Joseph LURI		Total Votes Cast	Over Votes	Under Votes	Eligible Voters	Voter Turn Out
Ward 3 Ward Base Advance Vote	222	48	49	53	330	35	45		782	1	91		
Ward Total	1,341	360	457	444	2,393	335	348		5,678	3	444	33,508	18.28%
	23.62%	6.34%	8.05%	7.82%	42.15%	5.9%	6.13%	-					
			-										
07-01 Northmount School	75	22	25	32	143	14	16		327	0	24		
07-03 Glengarry School	73	36	20	22	122	13	42		328	0	26		
07-05 Killarney Community League	53	12	22	38	110	9	51		295	0	15		
Ward 7 City Wide Hospital Vote	0	0	1	0	0	0	0		1	0	1		
Ward 7 Post Secondary Advance Vote	0	0	1	0	0	0	0		1	0	0		
Ward 7 City Wide Special Ballots	1	0	0	0	3	1	0		5	0	0		
Ward 7 Senior Accommodation Facility Vote	0	0	0	0	0	0	0		0	0	0		
Ward 7 Ward Base Advance Vote	10	3	9	4	32	6	7		71	0	11		
Ward Total	212	73	78	96	410	43	116		1,028	0	77	7,326	15.08%
	20.62%	7.1%	7.59%	9.34%	39.88%	4.18%	11.28%	Ľ					
Race Total	3294	965	978	1120	5068	760	924	[	13,109	6	1,115	79,149	17.98%
	25.13%	7.36%	7.46%	8.54%	38.66%	5.8%	7.05%	Ľ					



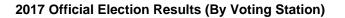
Election Day: October 16th, 2017



Notes:









### Office of the City Clerk

3rd Floor, City Hall 1 Sir Winston Churchill Square NW Edmonton, Alberta T5J 2R7 Ph: (780) 496-8008 Fax: (780) 498-7058

Public School Board Trustee - Ward B

Michelle DRAPER is elected by Acclamation



Election Day: October 16th, 2017

## Public School Board Trustee - Ward C

Voting Station 01-01 Westview Village Community Hall	Orville CHUBB 128	Shelagh DUNN 213	Jon HOFFMAN	Kurt Otto 58 KRONEBUSCH	Tota Vote Cas 5	Over	Under Votes 58	Voter Eligible Turn Voters Out
01-02 Our Lady Of Peace School	92	206	100	53	4	51 C	41	
01-03 Britannia School	125	221	148	88	5	<b>32</b> 1	83	
01-04 Winterburn School	163	278	163	65	6	<b>59</b> C	46	
01-05 LaPerle School	95	255	127	145	6	2 <b>2</b> 0	58	
01-06 Beulah Alliance Church	78	198	91	47	4	1 <b>4</b> C	74	
01-09 West Meadows Baptist Church	288	398	150	137	9	<b>73</b> 1	120	
01-10 Belmead School	81	191	88	113	4	<b>73</b> C	56	
01-11 Aldergrove School	115	244	111	110	5	<b>30</b> C	58	
Ward 1 City Wide Hospital Vote	0	5	1	1		<b>7</b> C	2	
Ward 1 Post Secondary Advance Vote	1	6	1	2		1 <b>0</b> C	1	
Ward 1 City Wide Special Ballots	3	12	1	4		2 <b>0</b> C	8	
Ward 1 Senior Accommodation Facility Vote	13	32	16	3		<b>54</b> C	44	
Ward 1 Ward Base Advance Vote	158	336	109	113	7	16 1	109	
Ward Total	1,340	2,595	1,209	939	6,0	<b>33</b> 3	758	34,680 19.73%
	22.03%	42.66%	19.88%	15.44%				
02-06 St. Mark School	121	376	126	64	6	<b>37</b> 2	53	

ONTON

ED)

Office of the City Clerk



Election Day: October 16th, 2017

## Public School Board Trustee - Ward C

Voting Station	Orville CHUBB	Shelagh DUNN	Jon HOFFMAN	Kurt Otto KRONEBUSCH	Total Votes Cast	Over Votes	Under Votes	Eligible Voters	Voter Turn Out
02-13 Prince Charles School	93	204	56	52	405	1	36		
02-14 Westwood Community League	61	188	72	25	346	0	27		
02-15 Inglewood School	143	473	141	41	798	1	84		
Ward 2 City Wide Hospital Vote	2	1	4	2	9	0	1		
Ward 2 Post Secondary Advance Vote	3	2	1	0	6	0	1		
Ward 2 City Wide Special Ballots	1	1	1	0	3	0	1		
Ward 2 Senior Accommodation Facility Vote	8	27	20	3	58	0	20		
Ward 2 Ward Base Advance Vote	23	70	15	11	119	0	8		
Ward Total	455	1,342	436	198	2,431	4	231	15,089	17.67%
	18.72%	55.2%	17.94%	8.14%					

IONTON

ED)

Office of the City Clerk
2rd Floor, City Holl

05-01 Thorncliffe School	46	132	71	37	286	0	31
Ward 5 City Wide Hospital Vote	0	1	0	0	1	0	0
Ward 5 Post Secondary Advance Vote	0	0	0	0	0	0	0
Ward 5 City Wide Special Ballots	0	0	0	0	0	0	2
Ward 5 Senior Accommodation Facility Vote	0	0	0	0	0	0	0



Election Day: October 16th, 2017



#### Office of the City Clerk

3rd Floor, City Hall 1 Sir Winston Churchill Square NW Edmonton, Alberta T5J 2R7 Ph: (780) 496-8008 Fax: (780) 498-7058

## Public School Board Trustee - Ward C

Voting Station	Orville CHUBB	Shelagh DUNN	Jon HOFFMAN	Kurt Otto KRONEBUSCH	Total Votes Cast	Over Votes	Under Votes	Eligible Voters	Voter Turn Out
Ward 5 Ward Base Advance Vote	3	18	12	3	36	0	6		
Ward Total	49	151	83	40	323	0	39	2,079	17.41%
	15.17%	46.75%	25.7%	12.38%					
06-01 Grovenor School	227	386	118	89	820	2	82		
06-02 North Glenora Community League	97	349	76	40	562	0	57		
06-03 Westglen School	114	661	67	34	876	2	71		
06-04 St. Catherine School	99	257	77	34	467	0	85		
06-05 St. John's Cultural Centre	34	123	55	14	226	0	33		
06-07 St. Vincent School	188	465	95	50	798	0	117		
06-08 Robertson-Wesley United Church	80	311	62	14	467	0	90		
Ward 6 City Wide Hospital Vote	2	8	8	1	19	0	8		
Ward 6 Post Secondary Advance Vote	1	11	1	1	14	0	2		
Ward 6 City Wide Special Ballots	4	13	0	3	20	0	4		
Ward 6 Senior Accommodation Facility Vote	5	10	4	1	20	0	20		



Election Day: October 16th, 2017

### Public School Board Trustee - Ward C

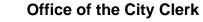
Voting Station	Orville CHUBB	Shelagh DUNN	Jon HOFFMAN	Kurt Otto KRONEBUSCH	Total Votes Cast	Over Votes
Ward 6 Ward Base Advance Vote	46	201	29	15	29 <sup>,</sup>	(
Ward Total	897	2,795	592	296	4,580	) 4
	19.59%	61.03%	12.93%	6.46%		-

ED)

Race Total	2741	6883	2320	1473
	20.43%	51.3%	17.29%	10.98%

Total Votes Cast	Over Votes	Under Votes	Eligible Voters	Voter Turn Out
 291	0	40		
 4,580	4	609	21,378	24.29%
13,417	11	1,637	73,226	20.57%

Notes:






Election Day: October 16th, 2017

## Public School Board Trustee - Ward D

Voting Station	Jeff BEHRENS	Trisha ESTABROOKS	Kevin O'CONNOR	Tamie PERRYMENT	Total Votes Cast	Over Votes	Under Votes	Eligible Voters	Voter Turn Out
06-06 Boys & Girls Clubs Of Canada	37	126	72	31	266	0	49		
06-09 Kiwanis Place	57	243	130	32	462	0	83		
06-10 Hellenic-Canadian Community Culture Centre	37	186	92	37	352	1	87		
06-11 First Baptist Church	61	214	99	46	420	0	131		
06-12 St. Teresa of Calcutta School	56	213	88	31	388	0	62		
06-13 Oliver School	98	413	275	77	863	1	247		
06-14 Grace Lutheran Church	64	232	109	41	446	0	109		
06-15 First Church Of Christ Scientist	46	198	129	33	406	2	86		
06-16 Riverdale School	32	370	110	37	549	0	67		
06-17 Grandin School	56	253	122	44	475	0	116		
06-18 Rossdale Community League	52	216	106	46	420	1	107		
Ward 6 City Wide Hospital Vote	7	14	11	2	34	0	17		
Ward 6 Post Secondary Advance Vote	2	26	4	2	34	0	10		
Ward 6 City Wide Special Ballots	2	16	9	6	33	0	26		
Ward 6 Senior Accommodation Facility Vote	18	74	63	13	 168	0	49		

EDMONTON

2017





Election Day: October 16th, 2017

## Public School Board Trustee - Ward D

Voting Station	Jeff BEHRENS	Trisha ESTABROOKS	Kevin O'CONNOR	Tamie PERRYMENT	Total Votes Cast	Over Votes	Under Votes	Eligible Voters	Voter Turn Out
Ward 6 Ward Base Advance Vote	90	419	166	66	741	0	224		
Ward Total	715	3,213	1,585	544	6,057	5	1,470	32,015	23.53%
	11.8%	53.05%	26.17%	8.98%					
07-07 St. Gerard School	44	239	170	45	498	0	65		
07-08 Montrose School	29	161	99	38	327	0	34		
07-09 St. Leo School	35	185	107	40	367	1	47		
07-10 St. Bernadette School	74	244	223	54	595	0	68		
07-11 Delton School	59	429	173	75	736	1	87		
07-12 Parkdale Cromdale Community League	43	180	98	62	383	0	38		
07-13 Virginia Park School	25	148	78	48	299	0	46		
07-14 Mount Royal School	52	689	172	63	976	0	68		
07-15 Beverly Heights Community League	53	260	150	60	523	0	64		
07-16 Ivor Dent School	31	176	108	33	 348	0	19		
Ward 7 City Wide Hospital Vote	1	5	7	1	14	0	6		
Ward 7 Post Secondary Advance Vote	0	12	4	0	 16	0	2		
Ward 7 City Wide Special Ballots	1	15	3	0	19	0	2		

ONTON

ED)

Office of the City Clerk



Election Day: October 16th, 2017

## Public School Board Trustee - Ward D

Voting Station	Jeff BEHRENS	Trisha ESTABROOKS	Kevin O'CONNOR	Tamie PERRYMENT	Total Votes Cast	Over Votes	Under Votes	Eligible Voters	Voter Turn Out
Ward 7 Senior Accommodation Facility Vote	4	13	20	6	43	0	22		
Ward 7 Ward Base Advance Vote	35	271	102	42	450	0	58		
Ward Total	486	3,027	1,514	567	5,594	2	626	31,878	19.52%
	8.69%	54.11%	27.06%	10.14%					

EDMONTON

08-01 St. Gabriel School	47	376	331	55	809	1	82
08-02 Forest Heights School	69	317	202	51	639	1	122
08-03 Argyll Centre	30	116	129	31	306	1	56
08-04 Hardisty School	63	277	177	44	561	0	101
08-05 Gold Bar School	46	254	193	42	535	0	30
08-06 Ecole Publique Gabrielle-Roy	79	355	159	71	664	0	93
08-14 Ecole Maurice Lavallee	97	374	220	68	759	0	130
Ward 8 City Wide Hospital Vote	0	2	6	2	10	0	4
Ward 8 Post Secondary Advance Vote	1	8	3	1	13	0	1
Ward 8 City Wide Special Ballots	6	10	3	2	21	0	3
Ward 8 Senior Accommodation Facility Vote	6	5	17	7	35	0	9

Office of the City Clerk



Election Day: October 16th, 2017

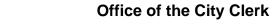
### Public School Board Trustee - Ward D

Voting Station	Jeff BEHRENS	Trisha ESTABROOKS	Kevin O'CONNOR	Tamie PERRYMENT		Total Votes Cast	Over Votes	Under Votes	Eligil
Ward 8 Ward Base Advance Vote	14	160	52	14		240	0	35	1
Ward Total	458	2,254	1,492	388		4,592	3	666	17,
	9.97%	49.09%	32.49%	8.45%				•	4
					I				

Race Total	1659	8494	4591	1499
	10.21%	52.29%	28.26%	9.23%

Total Votes Cast	Over Votes	Under Votes	Eligible Voters	Voter Turn Out
 240	0	35		
 4,592	3	666	17,030	30.89%
16,243	10	2,762	80,923	23.5%

Notes:







Election Day: October 16th, 2017

## Public School Board Trustee - Ward E

Voting Station	Sam FILICE	Ken GIBSON	Chris HURLEY		Total Votes Cast	Over Votes	Under Votes	Eligible Voters	Voter Turn Out
01-07 St. Thomas More School	120	364	124		608	0	83		
01-08 Crestwood School	226	229	69		524	0	64		
01-12 Annunciation School	81	191	39		311	1	22		
01-13 Meadowlark School	167	294	94		555	0	80		
01-14 Ecole Notre-Dame	75	179	73		327	0	46		
01-15 Parkview School	286	301	90		677	2	114		
Ward 1 City Wide Hospital Vote	3	7	1		11	0	5		
Ward 1 Post Secondary Advance Vote	1	2	1		4	0	0		
Ward 1 City Wide Special Ballots	6	16	3		25	0	11		
Ward 1 Senior Accommodation Facility Vote	3	25	12		40	0	18		
Ward 1 Ward Base Advance Vote	95	190	54		339	1	61		
Ward Total	1,063	1,798	560	T	3,421	4	504	16,842	23.33%
	31.07%	52.56%	16.37%						
05-02 Elmwood School	89	282	51	Γ	422	0	40		

EDMONTON

#### Office of the City Clerk

3rd Floor, City Hall 1 Sir Winston Churchill Square NW Edmonton, Alberta T5J 2R7 Ph: (780) 496-8008 Fax: (780) 498-7058

05-02 Elmwood School	89	282	51	422	0	40
05-03 Lynnwood School	157	275	54	486	0	51
05-04 Laurier Heights School	187	314	87	588	0	122
05-05 West Edmonton Christian Assembly	207	597	157	961	0	97

Printed: Wednesday, October 18, 2017



Election Day: October 16th, 2017

## Public School Board Trustee - Ward E

Voting Station	Sam FILICE	Ken GIBSON	Chris HURLEY	Total Votes Cast	Over Votes	Under Votes	Eligible Voters	Voter Turn Out
05-06 Lymburn School	149	451	89	68	• 0	88		
05-07 Blessed Oscar Romero School	84	296	85	46	5 1	75		
05-08 Westridge-Wolf Willow Community League	242	652	98	99	2 0	161		
05-09 Patricia Heights School	223	442	88	75	<b>3</b> 0	92		
05-10 Ormsby School	162	389	93	64	<b>I</b> 0	70		
05-11 Sister Annata Brockman School	106	285	55	44	<b>6</b> 0	31		
05-12 Bessie Nichols School	231	635	144	1,01	0 0	97		
05-13 Michael A. Kostek School	231	720	143	1,09	<b>I</b> 0	99		
05-14 S. Bruce Smith School	245	566	85	89	<b>6</b> 0	109		
Ward 5 City Wide Hospital Vote	1	12	4	1	7 0	2		
Ward 5 Post Secondary Advance Vote	4	18	4	2	<b>6</b> 0	2		
Ward 5 City Wide Special Ballots	7	30	6	4	<b>3</b> 0	14		
Ward 5 Senior Accommodation Facility Vote	15	95	37	14	0	68		

MONTON

ED.

Office of the City Clerk



Election Day: October 16th, 2017

# Public School Board Trustee - Ward E

Voting Station	Sam FILICE	Ken GIBSON	Chris HURLEY		Total Votes Cast	Over Votes	Under Votes	Eligible Voters	Voter Turn Out
Ward 5 Ward Base Advance Vote	196	895	181		1,272	0	231		
Ward Total	2,536	6,954	1,461		10,951	1	1,449	47,465	26.13%
	23.16%	63.5%	13.34%						
Race Total	3599	8752	2021		14,372	5	1,953	64,307	25.39%
	25.04%	60.9%	14.06%	·					

MONTON

ED

Notes:





Election Day: October 16th, 2017

## Public School Board Trustee - Ward F

Voting Station	Michael JANZ	Yemi PHILIP	Total Votes Cast	Over Votes	Under Votes	Eligible Voters	Voter Turn Out
08-09 Windsor Park School	275	60	335	0	37		
08-10 Garneau School	387	68	455	0	52		
08-11 Strathcona Baptist Church	303	77	380	0	57		
08-12 King Edward School	443	123	566	0	106		
08-13 Edmonton Moravian Church	486	110	596	0	69		
08-16 McKernan Baptist Church	894	164	1,058	0	81		
08-17 City Arts Centre	235	46	281	0	29		
08-18 Our Lady Of Mount Carmel School	543	136	679	0	83		
Ward 8 City Wide Hospital Vote	5	4	9	0	4		
Ward 8 Post Secondary Advance Vote	52	4	56	0	7		
Ward 8 City Wide Special Ballots	24	4	28	0	1		
Ward 8 Senior Accommodation Facility Vote	41	18	 59	0	15		
Ward 8 Ward Base Advance Vote	283	53	336	0	34		
Ward Total	3,971	867	4,838	0	575	22,401	24.16%
	82.08%	17.92%					

EDMONTON

09-01 Riverbend School	764	152	916	1	133
09-02 Brookside School	425	58	483	0	44



Public School Board Trustee - Ward F

Election Day: October 16th, 2017



#### Office of the City Clerk

3rd Floor, City Hall 1 Sir Winston Churchill Square NW Edmonton, Alberta T5J 2R7 Ph: (780) 496-8008 Fax: (780) 498-7058

Voting Station	Michael JANZ	Yemi PHILIP		Total Votes Cast	Over Votes	Under Votes	Eligible Voters	Voter Turn Out
09-03 Earl Buxton School	894	302		1,196	0	132		
09-04 George H. Luck School	985	338		1,323	0	110		
Ward 9 City Wide Hospital Vote	2	0		2	0	1		
Ward 9 Post Secondary Advance Vote	7	1		8	0	0		
Ward 9 City Wide Special Ballots	12	2		14	0	3		
Ward 9 Senior Accommodation Facility Vote	41	14		55	0	32		
Ward 9 Ward Base Advance Vote	697	194		891	0	137		
Ward Total	3,827	1,061		4,888	1	592	12,687	43.2%
	78.29%	21.71%	-					

10-01 Grandview Heights Community Centre	513	194	707	1	4
10-02 Malmo School	818	183	1,001	0	5
10-03 Parkallen School	562	99	661	0	4
10-04 Allendale School	362	61	423	2	3
10-05 Mount Pleasant School	568	114	682	0	5
10-06 L.Y. Cairns School	286	87	373	0	3
10-07 Vernon Barford School	553	188	741	0	7
10-08 St. Boniface School	363	115	478	0	3

Printed: Wednesday, October 18, 2017



Election Day: October 16th, 2017

## Public School Board Trustee - Ward F

Voting Station	Michael JANZ	Yemi PHILIP		Total Votes Cast	Over Votes	Under Votes	Eligible Voters	Voter Turn Out
10-09 St. Stanislaus School	733	248		981	0	85		
10-10 Duggan Community League	781	214		995	0	85		
10-11 Sweet Grass School	348	117		465	0	37		
10-12 St. Teresa School	463	191		654	0	60		
10-13 Southside Pentecostal Assembly	798	261		1,059	0	91		
Ward 10 City Wide Hospital Vote	8	3		11	0	8		
Ward 10 Post Secondary Advance Vote	31	5		36	0	6		
Ward 10 City Wide Special Ballots	23	11		34	0	7		
Ward 10 Senior Accommodation Facility Vote	88	38		126	0	45		
Ward 10 Ward Base Advance Vote	575	163		738	1	84		
Ward Total	7,873	2,292		10,165	4	884	37,521	29.46%
	77.45%	22.55%	_					

ONTON

ED

Race Total	15671	4220
	78.78%	21.22%

	19,891	5	2,051	72,609	30.23%
--	--------	---	-------	--------	--------

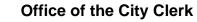
#### Office of the City Clerk



Election Day: October 16th, 2017

Public School Board Trustee - Ward F

Notes:







Public School Board Trustee - Ward G

Election Day: October 16th, 2017



#### Office of the City Clerk

Voting Station	Tyler DUCE	Bridget STIRLING	Total Votes Cast	Over Votes	Under Votes	Eligible Voters	Voter Turn Out
08-07 Holyrood School	218	590	808	0	70		
08-08 Clara Tyner School	402	880	1,282	1	131		
08-15 Waverley School	219	641	860	0	78		
Ward 8 City Wide Hospital Vote	1	2	3	0	0		
Ward 8 Post Secondary Advance Vote	0	5	5	0	1		
Ward 8 City Wide Special Ballots	0	3	3	0	2		
Ward 8 Senior Accommodation Facility Vote	5	37	42	0	17		
Ward 8 Ward Base Advance Vote	28	91	119	0	15		
Ward Total	873	2,249	3,122	1	314	11,608	29.61%
	27.96%	72.04%					

11-01 Ecole Joseph Moreau	153	752	905	2	89
11-02 Donnan School	178	601	779	0	85
11-03 Hazeldean School	185	692	877	1	66
11-04 Avonmore School	192	468	660	0	49
11-05 Twin Parks Community Hall	73	202	275	0	27
11-06 Edith Rogers School	311	501	812	0	59
11-07 Lee Ridge School	327	336	663	0	33



Election Day: October 16th, 2017

## Public School Board Trustee - Ward G

	ту	Bridget S					
	Tyler DUCE	STIRLING	Total	•			Voter
Voting Station		ING	Votes Cast	Over Votes	Under Votes	Eligible Voters	Turn Out
11-08 Greenview School	223	312	535	0	34		
11-09 Jackson Heights School	244	377	621	0	36		
11-10 Hillview School	185	325	510	0	40		
11-11 St. Kateri School	257	496	753	1	48		
Ward 11 City Wide Hospital Vote	2	12	14	0	2		
Ward 11 Post Secondary Advance Vote	1	15	16	0	3		
Ward 11 City Wide Special Ballots	7	14	21	0	2		
Ward 11 Senior Accommodation Facility Vote	5	11	16	0	1		
Ward 11 Ward Base Advance Vote	186	483	669	2	64		
Ward Total	2,529	5,597	8,126	6	638	29,492	29.74%
	31.12%	68.88%					
12-01 Velma E. Baker School	244	511	755	0	43		
12-02 Father Michael Troy School	332	509	 841	0	75		
12-03 A. Blair McPherson School	203	307	510	0	44		
12-04 Minchau School	176	235	411	0	25		
12-06 Sunrise Community Church	213	352	565	0	43		
Ward 12 City Wide Hospital Vote	0	6	6	0	1		

'ON

ED)



Public School Board Trustee - Ward G

Election Day: October 16th, 2017



#### Office of the City Clerk

3rd Floor, City Hall 1 Sir Winston Churchill Square NW Edmonton, Alberta T5J 2R7 Ph: (780) 496-8008 Fax: (780) 498-7058

#### Bridget STIRLING Tyler DUCE Total Voter Eligible Turn Votes Over Under Voting Station Votes Voters Cast Votes Out Ward 12 Post Secondary Advance 2 6 0 1 Vote Ward 12 City Wide Special Ballots 6 0 5 0 1 Ward 12 Senior Accommodation 0 0 0 0 0 Facility Vote Ward 12 Ward Base Advance Vote 189 344 533 59 0 1,360 3,633 291 17,143 22.89% 2,273 Ward Total 0 37.43% 62.57%

Race Total	4762	10119
	32%	68%

	14,881	7	1,243	58,243	27.7%
--	--------	---	-------	--------	-------

Notes:



Election Day: October 16th, 2017

## Public School Board Trustee - Ward H

Voting Station	Neda ASADI	Nathan IP	Vo	otal otes Cast	Over Votes	Under Votes	Eligible Voters	Voter Turn Out
09-05 St. Thomas More Catholic Church	196	397		593	0	54		
09-06 Archbishop Joseph MacNeil School	215	404		619	0	65		
09-07 Esther Starkman School	227	573		800	0	53		
09-08 Holy Trinity Anglican Church Riverbend	242	585		827	2	58		
09-09 Nellie Carlson School	221	588		809	0	59		
09-10 St. John XXIII School	302	629		931	0	70		
09-11 Dr. Margaret-Ann Armour School	209	683		892	0	40		
09-12 Chappelle Gardens Residents Association	208	508		716	0	46		
09-13 Ellerslie Rugby Park	172	442		614	0	39		
09-14 Johnny Bright School	360	983	· · · · · · · · · · · · · · · · · · ·	1,343	1	73		
Ward 9 City Wide Hospital Vote	5	1		6	0	1		
Ward 9 Post Secondary Advance Vote	4	20		24	0	1		
Ward 9 City Wide Special Ballots	8	19		27	0	6		
Ward 9 Senior Accommodation Facility Vote	8	9		17	0	4		

EDMONTON

Office of the City Clerk



Public School Board Trustee - Ward H

Election Day: October 16th, 2017



#### Office of the City Clerk

Voting Station	Neda ASADI	Nathan IP	Total Votes Cast	Over Votes	Under Votes	Eligible Voters	Voter Turn Out
Ward 9 Ward Base Advance Vote	534	1,284	1,818	1	256		
Ward Total	2,911	7,125	10,036	4	825	40,748	26.66%
	29.01%	70.99%					
10-14 Yellowbird East Community League	340	912	1,252	0	124		
10-15 George P. Nicholson School	274	1,006	1,280	0	90		
10-16 Ellerslie Road Baptist Church	207	597	804	0	57		
10-17 Monsignor Fee Otterson School	171	475	646	0	37		
Ward 10 City Wide Hospital Vote	0	5	5	0	0		
Ward 10 Post Secondary Advance Vote	2	7	9	0	0		
Ward 10 City Wide Special Ballots	3	7	10	0	0		
Ward 10 Senior Accommodation Facility Vote	2	4	6	0	2		



Public School Board Trustee - Ward H

Election Day: October 16th, 2017

## Office of the City Clerk

3rd Floor, City Hall 1 Sir Winston Churchill Square NW Edmonton, Alberta T5J 2R7 Ph: (780) 496-8008 Fax: (780) 498-7058

#### Neda ASADI Nathan IP Total Voter Eligible Turn Votes Over Under Voting Station Voters Out Cast Votes Votes Ward 10 Ward Base Advance Vote 134 341 475 0 74 Ward Total 1,133 3,354 4,487 0 384 16,014 30.42% 25.25% 74.75%

IONTON

ED

Race Total	4044	10479
	27.85%	72.15%

14,523 4 1,209	56,762	27.72%
----------------	--------	--------

Notes:



Election Day: October 16th, 2017

## Public School Board Trustee - Ward I

Voting Station	Sherry ADAMS	Sajida ASGHAR	Saira WAGNER	Tot Vot Ca		Over Votes	Under Votes	Eligible Voters	Voter Turn Out
11-12 Kameyosek School	350	62	106		518	0	30		
11-13 Meyonohk School	317	30	94		441	0	24		
11-14 Churchill Manor Retirement Residence	224	22	57		303	0	18		
11-15 Dan Knott School	652	51	237		940	1	62		
11-16 Ekota School	260	26	74		360	0	26		
11-17 St. Richard School	491	68	146		705	0	46		
Ward 11 City Wide Hospital Vote	1	2	0		3	0	0		
Ward 11 Post Secondary Advance Vote	1	0	2		3	0	0		
Ward 11 City Wide Special Ballots	3	0	2		5	0	0		
Ward 11 Senior Accommodation Facility Vote	46	7	25		78	0	26		
Ward 11 Ward Base Advance Vote	420	53	124		597	0	54		
Ward Total	2,765	321	867	3	3,953	1	286	18,047	23.49%
	69.95%	8.12%	21.93%						

EDMONTON

#### Office of the City Clerk

12-05 Kate Chegwin School	484	61	157	70	2 0	55
12-07 T. D. Baker School	218	45	75	33	30	12
12-08 Daly Grove School	277	37	77	39	0	16



Election Day: October 16th, 2017

## Public School Board Trustee - Ward I

Voting Station	Sherry ADAMS	Sajida ASGHAR	Saira WAGNER	Total Votes Cast	Over Votes	Under Votes	Eligible Voters	Voter Turn Out
12-09 Crawford Plains School	373	36	150	559	0 0	28		
12-10 Ellerslie Primary School	242	73	94	409	0 0	33		
12-11 Grace Point Church of God	264	74	101	439	0 0	24		
12-12 Father Michael Mireau School	495	81	242	818	1	73		
12-13 Michael Strembitsky School	409	75	213	697	0	46		
12-14 Corpus Christi School	358	164	152	674	0	37		
12-15 Meadowlands Baptist Church	272	92	152	510	6 0	24		
Ward 12 City Wide Hospital Vote	3	0	1	· · · · · · · · · · · · · · · · · · ·	• 0	1		
Ward 12 Post Secondary Advance Vote	5	5	5	1	0	3		
Ward 12 City Wide Special Ballots	7	0	2	9	0 0	0		
Ward 12 Senior Accommodation Facility Vote	22	2	11	3!	6 0	26		
Ward 12 Ward Base Advance Vote	526	232	290	1,04	0	114		
Ward Total	3,955	977	1,722	6,654	1	492	37,969	18.82%
	59.44%	14.68%	25.88%					
Race Total	6720	1298	2589	10,607	2	778	56,016	20.33%

MONTON

ED.

63.35% 12.24% 24.41%

Office of the City Clerk



Election Day: October 16th, 2017

Public School Board Trustee - Ward I

Notes:



