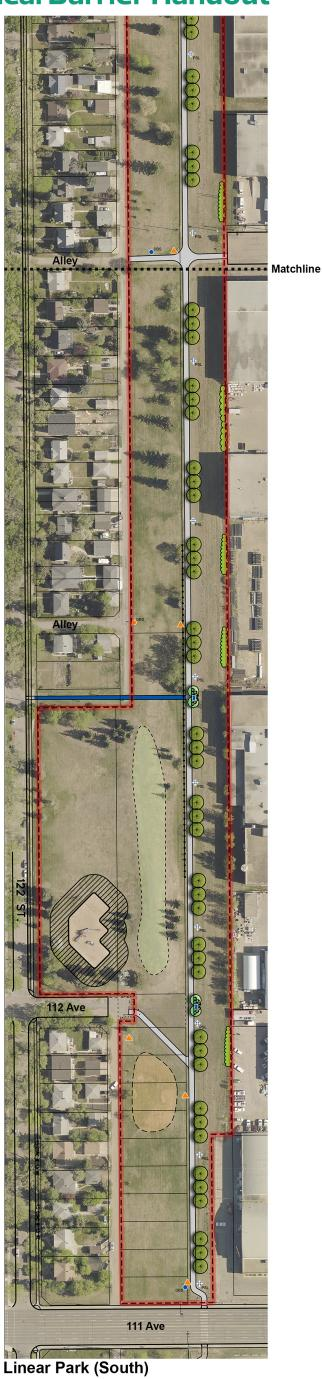
Linear Park

Dog Off-Leash Physical Barrier Handout



Linear Park (North)




Hard Boundary (Fence)



Benefits: solid transparent physical boundary to prevent movement of dogs out of the off-leash area

Tradeoffs: limits access into the park to designated entryways

Soft Boundary (Planting)



Benefits: plant material is a natural barrier that can contribute to the biodiversity of the park

Tradeoffs: will potentially still allow dogs to move outside of the designated off-leash area into the alley to the west, especially when plant material is establishing, and can restrict sightlines to and from the park.

Mixed Boundary (Fence and Planting)



Please indicate on the air photo where you would like to see barriers considered:


- 1. Draw a line to represent a barrier
- 2. Place xx's on the line where it should be a soft barrier (plantings)
- 3. Explain why below



Linear ParkDog Off-Leash Physical Barrier Handout



Hard Boundary (Fence)



Benefits: solid transparent physical boundary to prevent movement of dogs out of the off-leash area

Tradeoffs: limits access into the park to designated entryways

Soft Boundary (Planting)



Benefits: plant material is a natural barrier that can contribute to the biodiversity of the park

Tradeoffs: will potentially still allow dogs to move outside of the designated off-leash area into the alley to the west, especially when plant material is establishing, and can restrict sightlines to and from the park.

Mixed Boundary (Fence and Planting)



Please indicate on the air photo where you would like to see barriers considered:

- 1. Draw a line to represent a barrier
- 2. Place xx's on the line where it should be a soft barrier (plantings)
- 3. Explain why below

